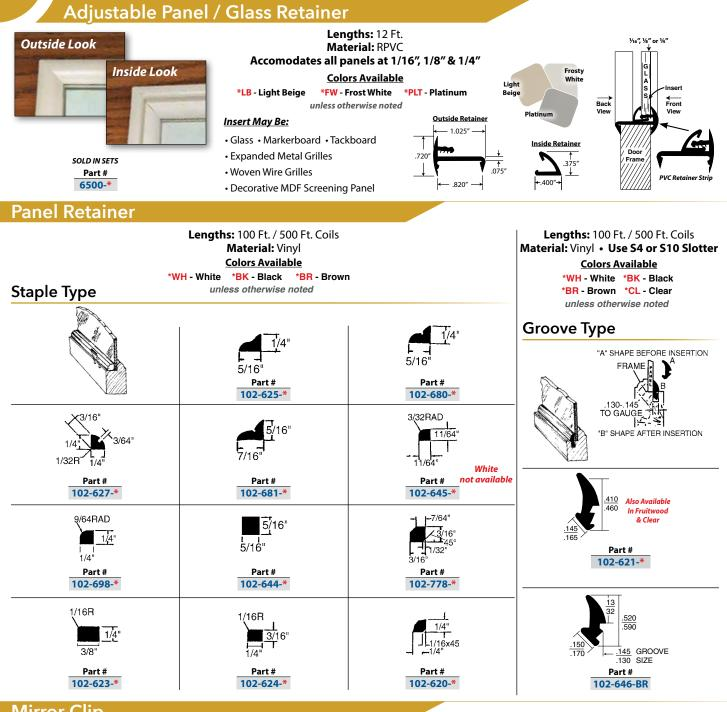
	Plastic Vent Grilles
**	Material: Styrene able in *White (WH), *Black (BK) Silver Gray (SG) or *Tan (TN) esigned to provide air circulation where needed Part # Overall Size Hole Size Mounting Type G-1970-* 2-5/8"x 8-7/8" 2-3/8"x 8-5/8" Glue On G-1971-* 3-9/16"x 9-11/16" 2-5/8"x 8-31/32" Screw Mount G-1972-* 3-9/16"x 9-11/16" 2-5/8"x 8-31/32" Glue On G-1975-* 2-7/8"x 8-3/4" 2-7/16"x 8-3/8" Glue On
Drill Hole Part # Overall Dia. Dia. Height	Round Plastic Vents Material: Styrene White (WH), *Black (BK), or *Silver (SG) Designed to provide air circulation where needed
G-200-* 2-3/8" 2" 5/8" G-250-* 2-11/16" 2-1/2" 3/4" G-300-* 3-3/8" 3" 3/4"	Vents
	Satin finish 0.4 fine mesh wire diameter Screws included Elongated Oval Part # O.D. I.D. Thickness SAD-150 5.906" x 1.578" 5.65" x 1.339" 0.2441" SAD-200 7.891" x 1.969" 7.638" x 1.732" 0.2441"
SUGATSUNE Ma	Industrial Vents Aterial: 316 Stainless Steel Satin finish Screws not included C
A 1-1122 8 B 1-1212 4 C 1-2211 8	width Thickness -15/32" 4-1/8" .2362" -17/32" 4-17/32" .2362" -15/32 4-1/8" .2362" -15/32" 8-15/32" .2362" -15/32" 8-15/32" .2362"
All availa Hole Part # Dia. MP-0750V 0.750"	Able in Black, or add a "W" for White. REACH & ROHS Maximum A B Thickness Head Dia. 0.125" 0.906"

A Head Dia. 0.906" 1.1016" Part # MP-0750V MP-0875V 0.406" 0.453" 0.750" 0.125" 0.875" 0.125"

REMOVABLE VENTED NYLON PLUGS AVAILABLE, PLEASE INQUIRE!



Mirror Clip

Designed to attach mirrors, glass, decorative panels, etc. to any flat surface

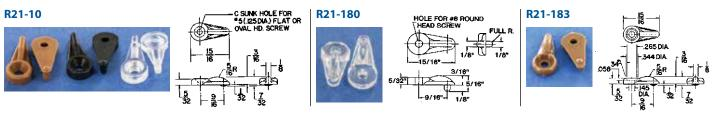
Clear

- Made of crystal styrene, ribbed

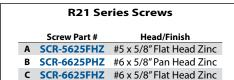


Flush

- Retainers are P.E. plastic. Clear retainers are Lexan plastic
- Screws sold separately



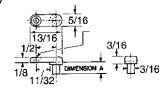
R2		se Screw	Color	Part #
		Α	Beige	R21-10BE
Screw Pa		Α	Black	R21-10BK
SCR-562	Α	Α	Clear	R21-10CL
SCR-662	В	В	Clear	R21-180CL
SCR-662	С	С	Beige	R21-183BE



Recessed

- Retainers are P.E. plastic. Clear retainers are Lexan plastic
- They are for semi-permanent installations
- Screws sold separately





Part #	Color	Dim. "A"	Use Screw
R21-281DB	Dk. Brown	5/16″	С
R21-281CL	Clear	5/16″	С
R21-313CL	Clear	1/8″	С

Grille

BRONZE FINISH ON STEEL Overall Size: 3/8" wide x 1-3/16" long screws included.

- Screw adjustable, secure holding & quick removal of metal grilles.
- Reversible to accommodate varied glass thicknesses and door mortises.
- 7/8" vinyl tipped screw tightens and adjusts without harming glass.





No-Route Glass / Panel Retaining Clips



R21-1807BR

-

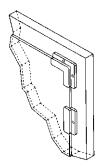
R21-1804BR



R21-1805BR

- Color: Brown
- Designed to attach glass or decorative panels to doors without routing
- Can be screwed or stapled into place
- Straight and corner pieces available
- Available for 1/8" or 3/16" thick panels

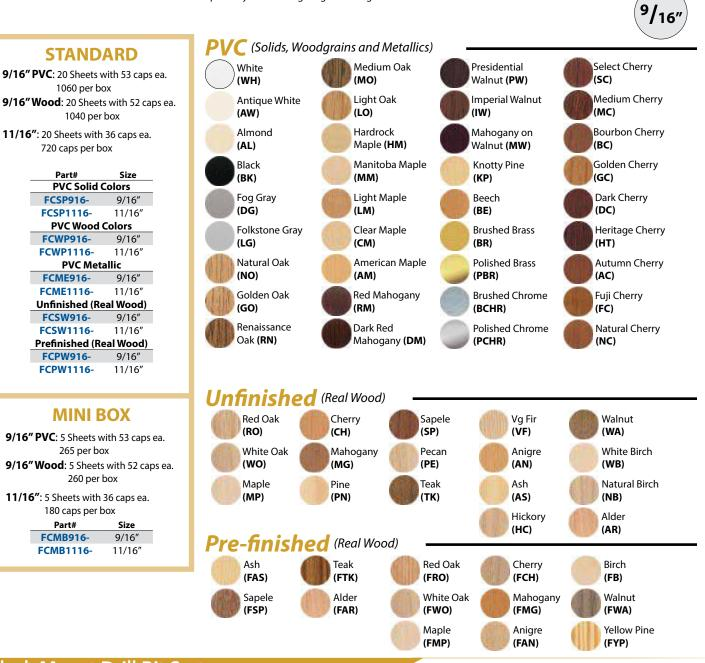
	Material	
Part #	Thickness	Туре
R21-1806BR	1/8″	Straight
R21-1807BR	3/16″	Straight
R21-1804BR	1/8″	Corner
R21-1805BR	3/16″	Corner



Fast Cap[®] Self Adhesive Cover Caps



- 9/16" (14mm) and 11/16" (18mm) Diameter
- Available in solid color PVC, PVC wood grain, PVC metallic, Unfinished solid wood and Finished solid wood.
- Unlike other caps, these do not depend on the screw for proper installation
- Does not require any additional gluing or calking



Flush Mount Drill Bit System



- Carbide tipped
- Allows user to drill a pilot hole and countersink
- The drill bits custom stop insures that the surface cannot be marred

Part #

FCDB-0916-CB

Description 9/16" Drill bit



11/16″

(actual sizes)

MATERIAL: POLYPROPYLENE

Pop-On Screw Covers & Bases may be used with flat head nails, countersunk wood screws, self-tapping screws rivets, drive screws, machine screws, washer faced screws and other types of fasteners. They may also be used with metric screws in M4, M4.5 and M6 screw sizes.

ORANGE BLUE LIGHT GREEN SATIN CHROME LIGHT BRITE BLACK PURPLE TURQUOISE FOREST RED WHITE

POP-ON SCREW COVERS

Green, Blue, Orange, Purple, Dark Blue, Light Pink, Forest Green, Red, Turquoise, Yellow, Brown, Light Gray, and Beige are available in SC2-250, WHILE SUPPLIES LAST. Stock Colors & Metallics Available: Black, White, Brite Brass, Brite Chrome,

Satin Chrome, Brite Copper & Satin Copper.

• Polypropylene caps are UV stabilized for outdoor use (does not include metallics).



	Dime	nsions	
Cover#	Α	В	Minimums Apply:
SC2-460	.515	.215	SC2-460CH, SC2-460COF
SC2-810	.630	.225	SC2-810BRS, SC2-810CH
SC2-250	.700	.260	Please Inquire

Works With Cover	Base #	Α	В	с	D	Screw Size
	SC2-B04P	.115	.415	.120	.275	#4 Pan
SC2-460	SC2-B069	.115	.415	.151	.275	#6 Pan
	SC2-B46F	.115	.415	.151	-	#4/#6 Countersunk
	SC2-B8P	.125	.505	.169	.365	#8 Pan
SC2-810	SC2-B10P	.125	.505	.195	.365	#10 Pan
	SC2-B810F	.125	.505	.195	-	#8/#10 Countersunk
SC2-250	SC2-B250P	.125	.620	.245	.490	1/4-20 Pan
SC2-250	SC2-B250F	.130	.620	.245	-	1/4-20 Countersunk
All Bases are a Natural Nylon Color						

POP-ON SCREW BASES Allow approximately .020" additional Å ĊĎ

Screw Cover Caps

Caps Only .50 in Diameter



MATERIAL: POLYPROPYLENE

B

Screw Plug Button

OVERHANGING HEAD Polyethylene

Color

Brown

9/16*

-5/64

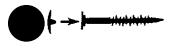
3/18*

Part #

R38-388BR

010 TYP.

For PHILLIPS or POSI-DRIVE



WHILE SUPPLIES LAS

Petite Screw Cover Caps Only .40 in Diameter

Part # Color SC-4BR Brown SC-4BE Beige SC-4LG Light Gray

WHILE SUPPLIES LAST

Hinged Screw Covers

	Part #	Color	Screw Size	А	в
	SC3-460BK	Black	#4/#6 Pan	29/64"	3/16"
	SC3-460WH	White	#4/#6 Pan	29/64"	3/16"
	SC3-460BE	Beige	#4/#6 Pan	29/64"	3/16"
	SC3-810BK	Black	#8/#10 Pan	35/64"	13/64"
	SC3-810LG	Light Gray	#8/#10 Pan	35/64"	13/64"
	SC3-810WH	White	#8/#10 Pan	35/64"	13/64"
	SC3-810BE	Beige	#8/#10 Pan	35/64"	13/64"
	SC3-250BK	Black	#1/4-20 Pan	45/64"	1/4"
-	SC3-250WH	White	#1/4-20 Pan	45/64"	1/4"
Т	SC3-250BE	Beige	#1/4-20 Pan	45/64"	1/4"

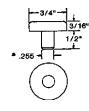
Lexan & Butyrate Stem Bumpers

USES: DOORS, BOTTOM of FURNITURE, ETC.

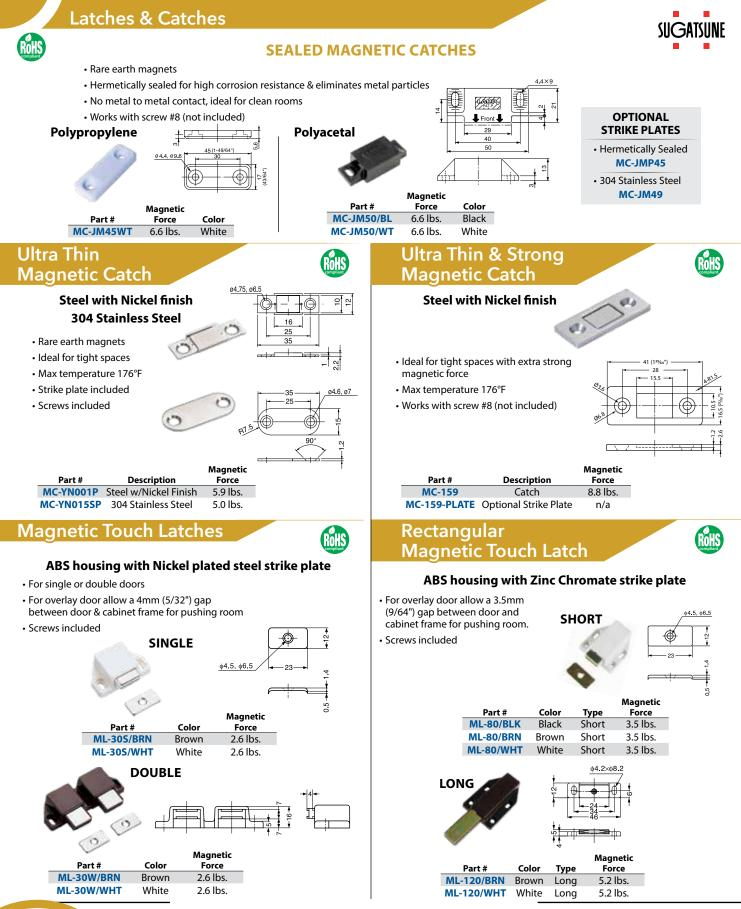
Color

Clear Black





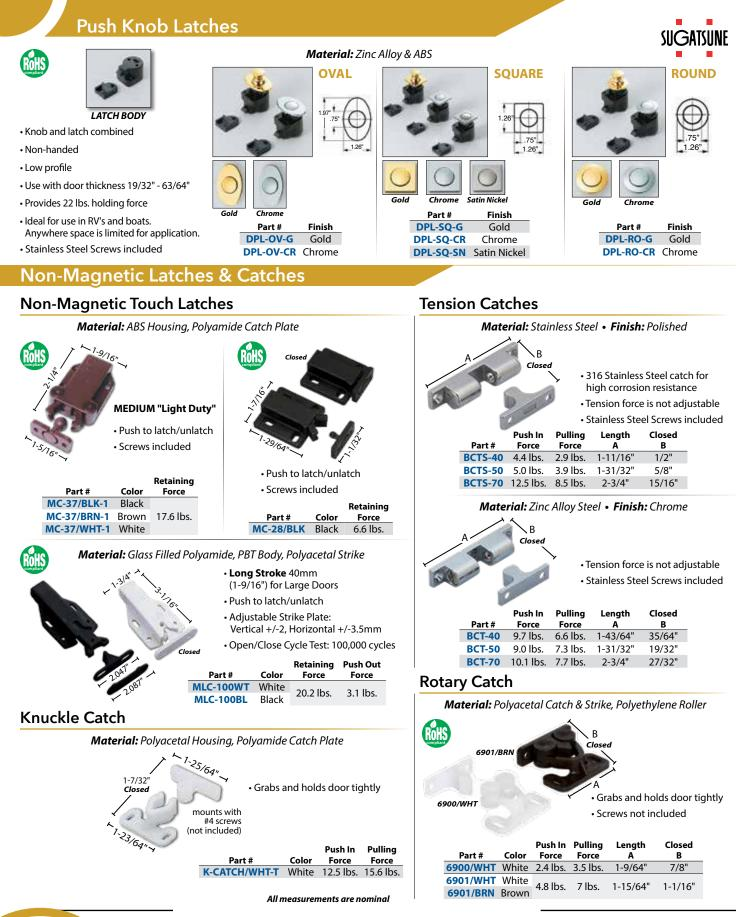
BEIGE	2 4	BRIT		
Works With Cover	Base #	Α	В	с
	SC2-B04P	.115	.415	.120
SC2-460	SC2-B069	.115	.415	.151
	SC2-B46F	.115	.415	.151
	SC2-B8P	.125	.505	.169
SC2-810	SC2-B10P	.125	.505	.195
	SC2-B810F	.125	.505	.195
662.250	SC2-B250P	.125	.620	.245
SC2-250	SC2-B250F	.130	.620	.245
All Bases are a Nat	ural Nylon Co	lor		



Latches & Catches



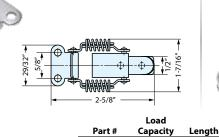
2-3/8"



Material: 304 Stainless Steel • Finish: Polished

- Spring loaded design compensates for tolerance and vibrations.
- Provides constant hold tension for secure latching.
- Screws not included



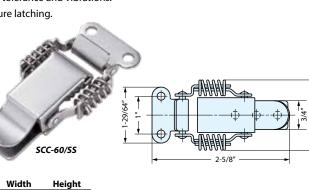


SCC-40/SS

SCC-60/SS

24.2 lbs.

17.6 lbs.



Draw Latch

RoH



Material: 304 Stainless Steel • Finish: Polished

2-5/8"

3-5/8"

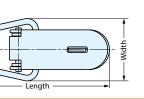
1-7/16"

1-13/16"

1/2"

1/2"

- PS31A & PS30A designed for use with a padlock (not included).
- Screws not included

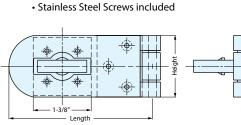


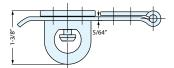
		Load			
Part #	Description	Capacity	Length	Width	Height
PS31A	With	22 lbs.	2-1/2"	1-1/16"	9/16"
PS30A	Pad Lock Hole	33 lbs.	3-1/8"	1-1/4"	9/16"
PS31	Without	22 lbs.	2-9/16"	1"	3/8"
PS30	Pad Lock Hole	33 lbs.	3-1/8"	1-1/4"	1/2"

Stainless Steel Hasp

Material: 316 Stainless Steel • Finish: Electro Polished







SUGATSUNE

-13/

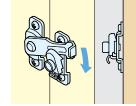
Part #	Length	Height
HP-635S	3-1/2"	1-1/2"
HP-645S	4-1/2"	1-1/2"
HP-660S	6"	2"

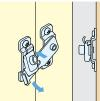
Spring Loaded Bar Latch

Material: 304 Stainless Steel • Finish: Polished

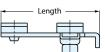
- Latch bolt snaps into the strike to prevent accidental release
- Push tab on strike to release
- Stainless Steel Screws included

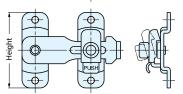






All measurements are nominal





Part #	Length	Height
BLL-60	2-31/64"	1-13/16"
BLL-80	3-11/32"	2-9/16"
BLL-100	4-1/8"	3-5/32"

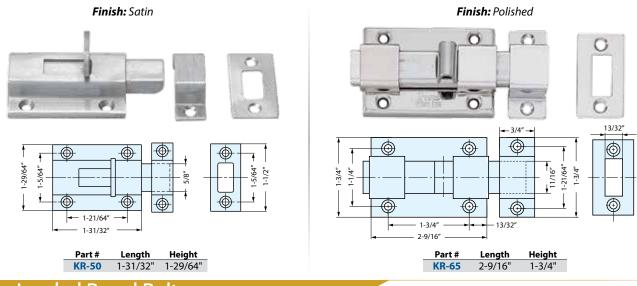


RoHS



Material: 304 Stainless Steel

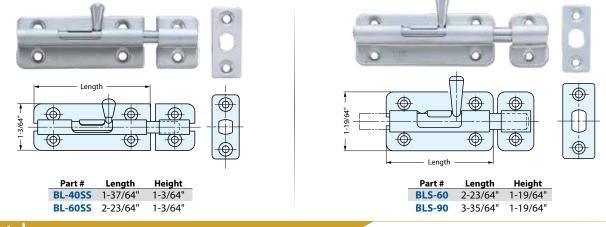
Stainless Steel Mortise, Surface Strike and Screws included



Spring Loaded Barrel Bolts

Material: 304 Stainless Steel • Finish: Satin

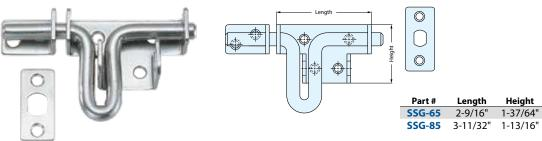
- Knob springs back into sleeve to keep bolt in locked or unlocked position
- Stainless Steel Mortise, Surface Strike and Screws included



Gate Latch

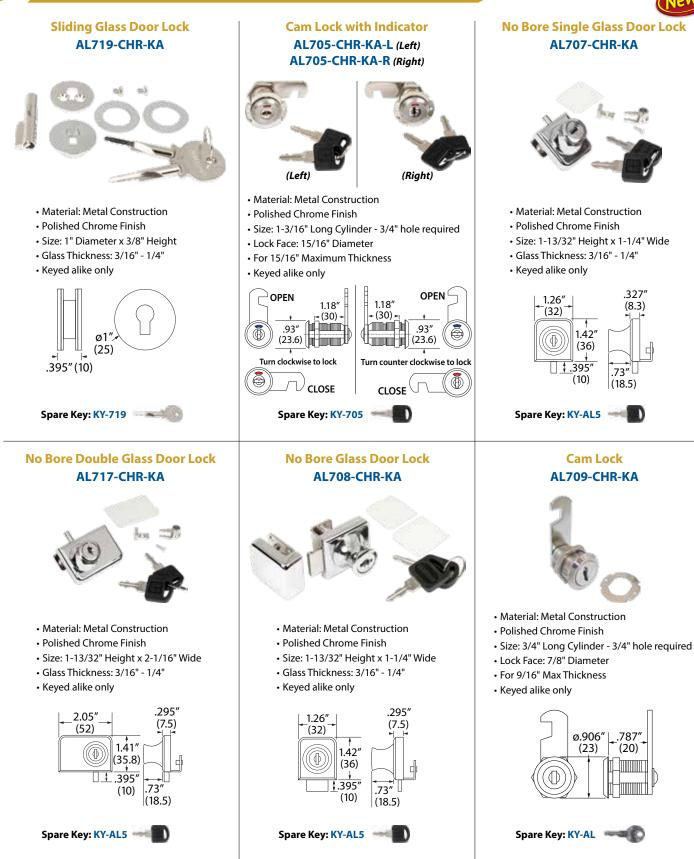
Material: 304 Stainless Steel • Finish: Satin

- Gate latch with holes for padlock, (Padlock not supplied).
- Stainless Steel Screws included



All measurements are nominal

Locks



.327"

(8.3)

.73″^{`l}

(18.5)

787

(20)

G-12



G-13

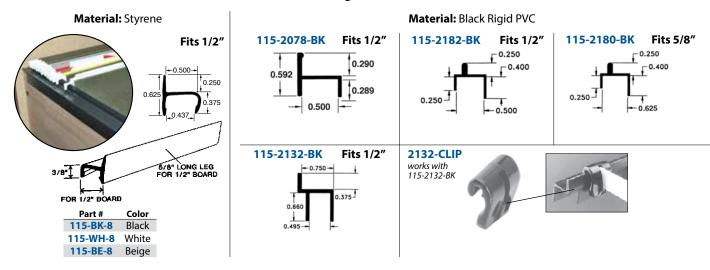
Drawer Essentials

Cut Program Available

SEE PAGE A-3 FOR DETAILS

Plastic Hanging File Folder Mouldings

Lengths: 8 Ft.



File Bar Holders



Rectangular Bar

Material: Aluminum • Lengths: 8 Ft.

Finishes Available

*M - Mill - Dull Finish: As Extruded - May or May Not Have "Scratches"/Die Lines *BK - Black - Powder Coated



Material: Black Acetate

• Fits Up To 1/2" Thick Drawer Sides

• Holds 1/8" x 1/2" File Bar

B

Part #	Α	в	Length
ALU599-18-*	1/2″	1/8″	120 Ft.
AL0399-18-"			600 Ft.
ALU600-18-*	3/4″	1/8″	120 Ft.
ALU600-18-*		1/8	600 Ft.

Locks

Drawer Locks



- Glass Thickness: 1/2"
- Master key included

Part # RA-7860S

Lock Aids

Deco-Hasp

Material: Acrylic DR101 (Clear), ABS (Black)

Innovative locking hasp designed for corner or flat applications. No moving parts reduce breakage in the field. Solvent bonds to acrylic, polycarbonate, ABS and styrene.



Description **DECO-HASP-LCL** Clear Acrylic 7/8" L x 3/4" W x 3/4 H Flat Mount Hasp **DECO-HASP-LBK** Black ABS 7/8" L x 3/4" W x 3/4 H Flat Mount Hasp Clear Acrylic 1-3/8"L x 3/4"W x 7/16"H Corner Mount Hasp **DECO-HASP-ZCL** Black ABS 1-3/8" L x 3/4" W x 7/16" H Corner Mount Hasp **DECO-HASP-ZBK**

Acrylic Hasp

Color: Clear or Black

• 2-3/8" Long x 1-1/16" Wide x 1/8" Thick

• Size: 4-3/8" x 3-1/8"

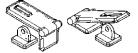
Drawer Thickness:

Part #

COM-LOK-DL01

Part #

Up to 5/8" nominal thick plate Comes with 2 keys Screws included



Bottom section of hasp is reversible for either corner or flat mounting. Pre-determine assembly before inserting pin completely!

Part #	Color
HSP-110-CL	Clear
HSP-110-BK	Black

Auto Bolt

Double Door Latch System Material/Color: Black ABS with Steel Pin Easy to Install • Mounts with #4 x 3/4" flat Door #1 Latch Door #2 Latch head screws, sold separately Catch One-door lock (Installed on the #1 latch side) is used to secure both doors Door #2 Door #1 Door #2 Door #1 Eliminates the need to reach inside the cabinet to release an elbow catch **Closed/Locked Open/Release** Inside Door View Inside Door View Pin locks Door #2 Latch Pin releases Door #2 Latch when Door #1 is closed when Door #1 is opened GAP 📥 🖛 GAP 58mm (2-1/4") 58mm (2-1/4") Catch 16mm (5/8") 12mm (1/2") 12mm (1/2") t 20-25mm Interchangeable for (3/4" - 1" DOOR #1 DOOR #2 left or right LATCH LATCH 0 -0 CATCH hand installation 18mm (11/16") 10mm -7-10mm Carton Simply remove locking pin from housing, (3/8") (1/4" - 3/8") Part # Quantity rotate 180°, slide back in to place. AUTO-BOLT 100 25mm 22-25mm (1") (7/8" - 1")

Rotor Hasp Locks

Material: ABS Knob with Zamak & Steel Lock Mechanism



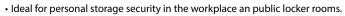
Matte Chrome



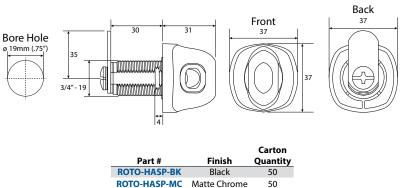
Padlock can only be inserted after the hasp has been turned to the locked position.



Patented engineered break point. If any attempt is made to damage the lock, the mechanism will fix in the locked position to help prevent theft.



- Two finishes available to complement any decor
- Works with padlock hasp diameters from 4mm to 8mm
- Works with board thickness up to 22mm (0.866")



Concealed Digital Lock For Cabinets

Invisible RFID Function Digital Lock For Cabinets

- Material: ABS Black Housing
- Station Mode: Repeated use with assigned programmed master or user **RFID** card
- Door/Drawer Thickness: 16~30mm (5/8"~1-1/8")
- Included for Installation: 1 ABS striking plate, Steel plate to affix to back side, Set of screws
- # of Users per Lock: Can program 1 master and up to 50 user cards
- RFID Range: Must touch the card to cabinet
- Level of Security: Master card is used to create User card or bracelet

Battery Information

Battery Type	3 AAA (Not included)			
Approximate Battery Life	4,000 times / 6 months (24,000 Cycles)			
Low/Dead Battery	Low battery will beep several days before it stops working. When battery dies, the lock stays in the unlock position and beeps.			
Battery Back-up	Unlocks latch automatically when under low battery. Simply change battery for continuous function.			
Tools required for Battery change	Easy installation of battery			
See page G-18 for Accessories				

See page G-18 for Accessories

Concealed Digital Lock With Knob For Cabinets

91 - 19/32")

 \odot

 \bigcirc - 30

58 (2-9/32")

Knob Style RFID Function Digital Lock For Cabinets

32

DGL-RF-KNOB-SL Added Security - Cabinet does not appear locked from the naked eye Easy programmability Looks like an ordinary knob, but is actually the lock! 10.95 \$ 91 -19/32" 25.5 30 58 16~26mm Door 8



Easy programmability

 \odot \bigcirc



25.

16~30mm Door

16 5

DGL-RF-CAB-BK



Cabinet locks without the visibility of a lock, providing a streamlined appearance









- Station Mode: Repeated use with assigned programmed master or user **RFID** card
- Door/Drawer Thickness: 16~26mm (5/8"~1")
- Included for Installation: 2 ABS striking plates, Steel plate to affix to back side, Set of screws
- # of Users per Lock: Can program 1 master and up to 50 user cards
- RFID Range: Must touch the card to knob
- Level of Security: Master card is used to create User card or bracelet

Battery Information

Battery Type	3 AAA (Not included)		
Approximate Battery Life	4,000 times / 6 months (24,000 Cycles)		
Low/Dead Battery	Low battery will beep several days before it stops working. When battery dies, the lock stays in the unlock position and beeps.		
Battery Back-up	Unlocks latch automatically when under low battery. Simply change battery for continuous function.		
Tools required for Battery change	Easy installation of battery		
See page G-18 for Accessories			

Concealed Digital Lock For Drawer Slides

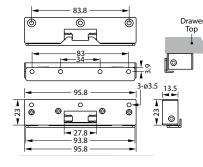
Invisible RFID Function Digital Lock for Drawer Slides

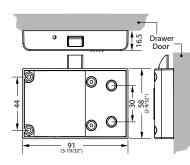
- Material: ABS Black Housing Zinc Alloy Receiver
- Station Mode: Repeated use with assigned programmed master or user **RFID** card
- Door/Drawer Thickness: Works with 14", 16", 18", 20", 22" Full Extension Drawer Slides
- Included for Installation: Sensor area sticker, 1 ABS striking plate for auto open, dead bolt for auto open, set of screws
- # of Users per Lock: Can program 1 master and up to 50 user cards
- RFID Range: Must touch the card to drawer
- Level of Security: Master card is used to create User card or bracelet

Battery Information

Battery Type	3 AAA (Not included)
Approximate Battery Life	4,000 times / 6 months (24,000 Cycles)
Low/Dead Battery	Low battery will beep several days before it stops working. When battery dies, the lock stays in the unlock position and beeps.
Battery Back-up	Unlocks latch automatically when under low battery. Simply change battery for continuous function.
Tools required for Battery change	Easy installation of battery

See below for Accessories





Full Extension Drawer Slides sold separately, see page H-44 for our OI-9500 Series



Attaches to the drawer

Pops open when unlocked



Added Security - Cabinet does not appear locked from the naked eye



Touch card to drawer



Pop-out distance approximately 4"



without the visibility of a lock, providing a streamlined appearance

Drawer locks Push drawer to close/lock

Accessories For Concealed Digital Locks

RFID User Bracelets





DGL-RF-BR-PK



DGL-RF-BR-RD

RFID Cards



Description RFID Master Card Blue DGL-RF-CD-U **RFID User Card White**



Part # DGL-RF-CD-M

Digital Cabinet Lock

G-19





Digital Locks

Digital Cam Lock



Keypad Function Digital Cam Lock



SOLID RUBBER WOOD DRAWER BOTTOM

Material: Solid Rubber Wood Drawer Construction Components with Clear Catalyzed Finish (Natural Light)

Available in 5mm Birch Plywood (BIBB grade)

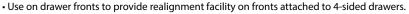


Ends can be joined by gluing, nailing or cutting out dovetail joinery.



DRAWER FRONT ADJUSTER

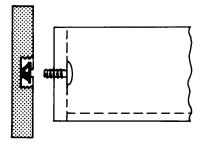
Material: Nylon



- Housing is nylon with die cast threaded insert screw, plated steel.
- Housing is hammer driven into a 25MM pre-bored hole.
- Screw attaches 4th side of drawer to allow adjustment of front until fully tightened.
- Screw size is 7/8" x 8/32".

Features:

- 2mm of adjustment in vertical or horizontal directions.
- 25mm hole boring in drawer front.
- Large head screw attachment to 4th side of drawer.
- Simple to use.

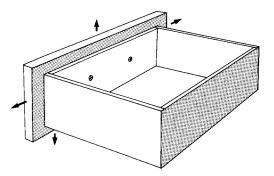


Part #

6310-BR

Color

Brown



UNDER THE DESK STORAGE SOLUTIONS

- Pen/pencil compartments with plastic tray
 - All mounting hardware included
 - Made in the USA



Keyboard Trays

- All mounting hardware included
- Made in the USA

Dimensions: 18.23"L x 19.95"W x 3.90"D

Color

Black

Part #

CT24-BK



- Material: High Impact Polystyrene
- Contoured wrist support
- Ball bearing slides

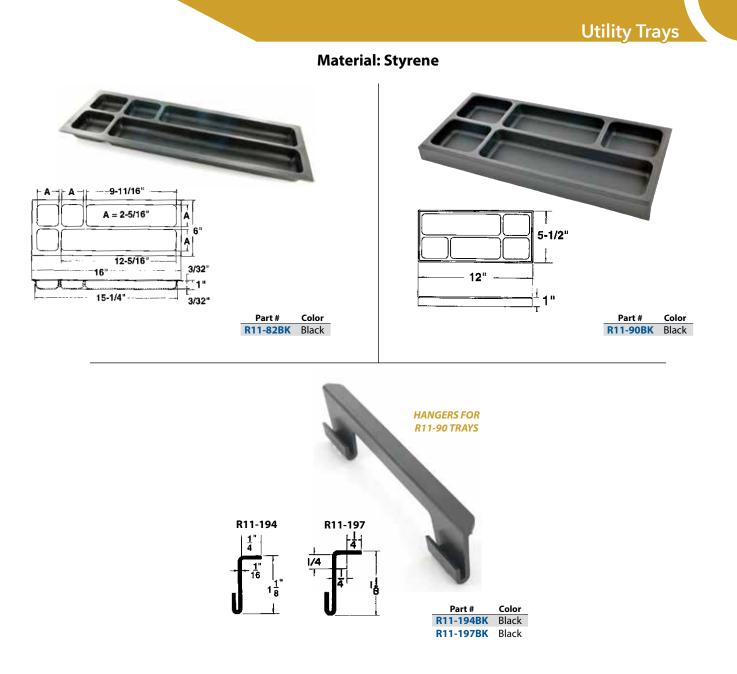


- Material: High Impact Polystyrene
- Pen/pencil storage
- Reversible mouse tray for right or left hand use
- Contoured wrist support
- Ball bearing slides

Dimensions:				
18.20"L x 26.26"W x 3.90"D				

Part #	Color
CT36-BK	Black





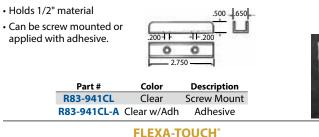
Insert Holder

• Material: ABS 36BKS 36BKD • Color: Black 3-3/8 • 1/4" lip area 2-3/4 • Friction fit molded ribs 1/2 Drill Hole Size Can be used as a cup holder 2-7/8 or a paper clip holder. • Other colors may be available. Minimums apply - please inquire. 2-7/8 Drill Hole Part # Diameter 2-13/16" 36BKS 36BKD 2-13/16"

Drawer Essentials

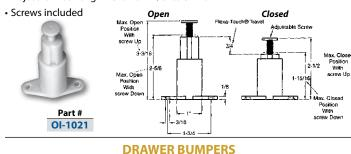
DRAWER DIVIDERS

Material: Clear Polycarbonate



Material: Natural ABS

- Designed to allow drawers to be opened just by pushing on the front
- Adjust for flush alignment from 7/8" to 3" max



Material: Polyethylene

- Put bumpers on drawers to prevent damage to cabinet doors.
- Ideal for side mount slides

Part #	Color	Thickness
R51-DB51-WH	White	29/64" (11.5mm)
R51-DB51-BE	Beige	29/64" (11.5mm)
R51-DB18-WH	White	23/32" (18mm)
R51-DB18-BE	Beige	23/32" (18mm)

UNDERMOUNT ROLLOUT BUMPERS

Material: Polyethylene

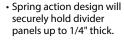
- · Ideally suited for use with drawers utilizing undermount slides.
- · When used, will prevent damage to cabinet doors

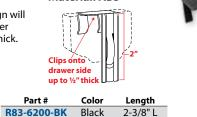
10	



Part #

Material: ABS





Color

Corner Braces can be found on page G-44

DRAWER DIVIDER SUPPORTS

Material: Polyethylene

- Groove type for 1/4" 5/16" drawer dividers
- · Supports are installed in grooves in drawer side
- · Divider may be adjusted by removing it and relocating the supports

R83-190BE



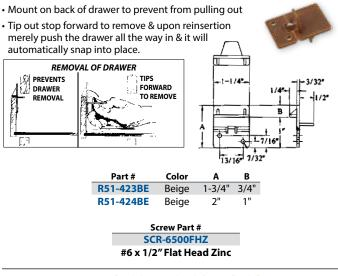




REMOVABLE DRAWER OUTSTOP

Material: Polypropylene

Beige

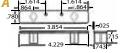


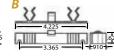
FALSE DRAWER FRONT CLIPS

Used to attach finished fronts to cabinet that will have limited use

- Also, ideal for access panels that must be removable yet secure
- Use #6 screw x 1/2" (sold separately below)

Material: ABS False Front Clip for 4-1/2" Opening





FFDC-30 Natural





Part #





Color



Part # Color FFDC-10 Clear





Screw Part # SCR-8625FHZ #8 x 5/8" Flat Head Zinc



Binning Strips



OUR BINNING STRIP MAKES IT EASY TO ADJUST SPACING & ACCOMMODATE YOUR NEEDS

Material: Ivory, White, Black & Clear Styrene

Versatile plastic band strip can be installed on counters, tables, cabinets, in drawers anywhere. Accepts various types of dividers. Economical yet easily installed.

+ 1/8"



+ 1/4" →

1/8" -

1/8" 3/4"

1/8'



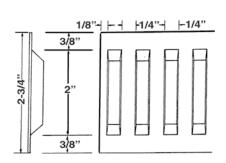
STANDARD BABY BINNING STRIP

FOR 1/4" DIVIDER

Works independently of standard binning strip

STANDARD BINNING STRIP

FOR 1/4" DIVIDER




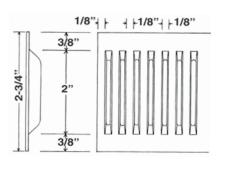
Part #	Description
292-BK-60	60"-Black-No adhesive
292-CL-60	60"-Clear-No adhesive
292-IV-60	60"-Ivory-No adhesive
292-WH-60	60"-White-No adhesive
292A-BK-60	60"-Black-w/adhesive
292A-CL-60	60"-Clear-w/adhesive
292A-IV-60	60"-Ivory-w/adhesive
292A-WH-60	60"-White-w/adhesive

Part #	Description
282-CL-48	48"-Clear-No adhesive
282-CL-60	60"-Clear-No adhesive
282-IV-48	48"-Ivory-No adhesive
282-IV-60	60"-Ivory-No adhesive
282-WH-48	48"-White-No adhesive
282-WH-60	60"-White-No adhesive
282-BK-60	60"-Black-No adhesive
282A-CL-48	48"-Clear-w/adhesive
282A-CL-60	60"-Clear-w/adhesive
282A-IV-48	48"-Ivory-w/adhesive
282A-IV-60	60"-Ivory-w/adhesive
282A-WH-48	48"-White-w/adhesive
282A-BK-48	48"-Black-w/adhesive
282A-WH-60	60"-White-w/adhesive
282A-BK-60	60"-Black-w/adhesive

STANDARD BINNING STRIP

FOR 1/8" DIVIDER





Part #	Description			
182-CL-60	60"-Clear-No adhesive			
182-IV-60	60"-Ivory-No adhesive			
182-WH-60	60"-White-No adhesive			
182-BK-60	60"-Black-No adhesive			
182A-CL-60	60"-Clear-w/adhesive			
182A-IV-60	60"-Ivory-w/adhesive			
182A-WH-60	60"-White-w/adhesive			
182A-BK-60	60"-Black-w/adhesive			

3M[™] Bumpon[™] Protective Products

EXCELLENT FOR GLASS TABLES, CABINET DOOR, LIDS & DRAWERS!

Bumpon's products are made of durable, resilient polyurethane polymer formulated especially for its unique high coefficient of friction, slip-resistant, non-marring features. An aggressive, high tack pressure sensitive adhesive protected with any easy release liner makes application fast & easy. Use to prevent slamming, nicking, scuffing, sliding, vibration or noise. Clear bumpons become virtually invisible, since the clarity of the polyurethane bumpers enables them to transmit any color they are placed on.

Non-skid
 Non-marring
 Crack resistant
 Self adhesive backing

AUTHORIZED

DISTRIBUTOR

ТΜ

Clear

		Dimensi	ons:			
\square	Pai	rt #	English +/- 0.02 ln.	Metric +/- 0.5 Mm	Style	Color
B , C & F	A SJ	-5302 WIDTH HEIGHT		7.9 2.2	Bell Shaped	Clear
	B SJ	-5303 WIDTH HEIGHT		11.1 5.0	Hemisphere	Clear
	c SJ	-5306 WIDTH HEIGHT		9.5 3.8	Hemisphere	Clear
	D SJ	-5312 WIDTH HEIGHT		12.7 3.5	Cylindrical	Clear
	E SJ	-5318 WIDTH HEIGHT		12.7 5.8	Tapered Square	Clear
	F SJ	-5382 WIDTH HEIGHT		6.4 1.9	Hemisphere	Clear

Quiet Clear Series

			Dimensions:				
A	B	Part #		English +/- 0.02 ln.	Metric +/- 0.5 Mm	Style	Color
\bigcirc	\bigcirc	A SJ-6506	DIAMETER: HEIGHT:	0.375 0.150	9.5 3.8	Hemispherical	Clear
C	D	B SJ-6512	DIAMETER: HEIGHT:	0.500 0.140	12.7 3.5	Cylindrical	Clear
		C SJ-6553	WIDTH: Height:	0.433 0.120	11.0 3.05	Hexagonal Cone	Clear
		D SJ-6561	LENGTH: HEIGHT:	0.433 0.150	11.0 3.8	Hexagonal Hemisphere	Clear

Bright White (Pure White)

		Dimension	s:			
\bigcirc			English	Metric		
	Part #		+/- 0.02 ln.	+/- 0.5 Mm	Style	Color
	SJ-5412	WIDTH:	0.507	12.7	Cylindrical	Bright
	5J-5412	HEIGHT:	0.14	3.6	Cylindrical	White

Heavy Duty

	Dimension	s:			
		English	Metric	-	
Part #		+/- 0.02 ln.	+/- 0.5 Mm	Style	Color
SJ-5532BR	WIDTH:	1.88	47.7	Cinerale » Demanded	Brown
SJ-5532BK	HEIGHT:	0.66	16.7	Circular Depressed	Black

Continuous Bumper - 50 ft. Coils

\langle	

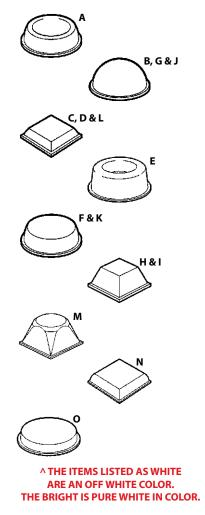
	Dimensio	ns:			
		English	Metric		
Part #		+/- 0.02 ln.	+/- 0.5 Mm	Style	Color
SJ-5510BK	WIDTH:	0.50	12.7	Strip	Black
SJ-5510WH	HEIGHT:	0.15	3.8	Suip	DIACK

3M[™] Bumpon[™] Protective Products

Colors

EXCELLENT FOR GLASS TABLES, CABINET DOOR, LIDS & DRAWERS!





		Dimensio	ns:			
	Part #		English +/- 0.02 In.	Metric +/- 0.5 Mm	Style	Color
4		WIDTH: HEIGHT:	0.50	12.7 3.5	Cylindrical	Black
E	SJ-5003WH SJ-5003GY SJ-5003BK	WIDTH: HEIGHT:	0.44 0.20	11.1 5.0	Hemisphere	∧White Grey Black
¢	SJ-5007BK	WIDTH: HEIGHT:	0.40 0.12	10.2 2.5	Tapered Square	Black
0	SJ-5008WH SJ-5008GY SJ-5008BK	WIDTH: Height:	0.50 0.12	12.7 3.1	Tapered Square	∧White Grey Black
I	SJ-5009WH SJ-5009BK	WIDTH: HEIGHT:	0.88 0.40	22.3 10.1	Circular Depressed	∧White Black
1	SJ-5012WH SJ-5012GY SJ-5012BR SJ-5012BK	WIDTH: HEIGHT:	0.50 0.14	12.7 3.5	Cylindrical	∧White Grey Brown Black
¢	SJ-5017WH SJ-5017BK	WIDTH: HEIGHT:	0.75 0.38	19.0 9.6	Hemisphere	White Black
ł	SJ-5018WH SJ-5018GY SJ-5018BR	WIDTH: HEIGHT:	0.50 0.23	12.7 5.8	Tapered Square	∧White Grey Brown
I	SJ-5023WH SJ-5023GY SJ-5023BK	WIDTH: HEIGHT:	0.81 0.30	20.5 7.6	Tapered Square	∧White Grey Black
-	SJ-5027WH SJ-5027GY	WIDTH: Height:	0.63 0.31	16.0 7.9	Hemisphere	White Grey
ł	SJ-5076BK	WIDTH: Height:	.315 0.11	8.0 2.8	Cylindrical	Black
1	SJ-5508BK	WIDTH: HEIGHT:	0.50 0.12	12.7 3.1	Tapered Square	Black
N	SJ-5514WH SJ-5514GY SJ-5514BK	WIDTH: Height:	0.81 0.52	20.6 13.1	Tapered Square	∧White Grey Black
r	SJ-5705BK	WIDTH: HEIGHT:	1.25 0.24	31.75 6.1	Tapered Square	Black
c	SJ-5744BK	WIDTH: Height:	0.75 0.16	19.1 4.1	Cylindrical	Black

Top Hat

— A & B	Brim Crown			Di				
			Part #	Α	В	с	Style	Color
		Α	SJ-6115	.625	.093	.187	Flat Top Hat	Black
	↓	В	SJ-6125	.625	.093	.187	Round Top Hat	Black

Budget Friendly Clear Bumpers








 Part #
 Width
 Height

 BFF-20
 .500"
 .14"

Polyurethane Adhesive Bumpers



				Fait #	wiath	Tieigitt	
afferen .	and the second se			PAB-001CL	.500″	.140″	
A CONTRACT OF A				PAB-002CL	.312″	.085″	
		100 M	1000	PAB-003CL	.440″	.200″	
PAB-001	PAB-002	PAB-003	PAB-006, PAB-106	PAB-006CL	.375″	.150″	
110 001	110 002	110 000	110 000,110 100	PAB-008CL	.500″	.120″	
	Harry .	-		PAB-009CL	.880″	.400″	
				PAB-010CL	.780″	.380″	
				PAB-012CL	.500″	.140″	
				PAB-016CL	.810″	.120″	
PAB-008	PAB-009	PAB-010	PAB-012, PAB-112	PAB-018CL	.500″	.230″	
				PAB-023CL	.810″	.300″	
	And Address of the Ad			PAB-026CL	.720″	.560″	
		199		PAB-029CL	.335″	.085″	
				PAB-031CL	.750	.750	
PAB-016	PAB-018, PAB-023	PAB-026	PAB-029	PAB-032CL	1.810″	.600″	
				PAB-044CL	.750″	.160″	
100		and the second sec	100 million	PAB-050CL	.787″	.886″	
		A Real Providence		PAB-057CL	.500″	.060″	
	(· · · · · · · · · · · · · · · · · · ·			PAB-078CL	.400″	.118″	
				SOFT SERIES	- Softer b	umper for	extra sound deadening properties
PAB-031	PAB-032	PAB-044	PAB-050	PAB-083CL	.500″	.200″	
				PAB-106CL	.375″	.150″	
		The second s		PAB-112CL	.500″	.140″	
		(2)					
and the second second						nnorc ct	tocked in clear
				Diago			
PAB-078	PAB-057	PAB-083		riease	e inquire fo	or colors. Co	olors sold in full cases only.

Non-Skid Pads

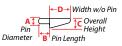
EMBOSSED BLACK

Our Non-Skid Pads consist of specially formulated thermoplastic rubber material fused to cross-linked polyethylene foam with adhesive backing.

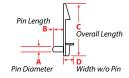
	50 Ft. Rolls	Part #	Description
Kitchen Appliances		NS-1600-4	1/2" Wide x 1/8" Thick
Office & Desk Accessories		NS-1600-2	1/2"Wide x 1/16"Thick
Computer Terminal Equipment		NS-3200-4	1"Wide x 1/8"Thick
Medical Devices		NS-3200-2	1"Wide x 1/16"Thick
High durability	Shape	Part #	Description
Non-marring		NS-0016-4	1/2" Dia. x 1/8" Thick
Abrasive resistance		NS-0016-2	2 1/2" Dia. x 1/16" Thick
		NS-3232-4	1″ x 1″ x 1/8″ Thick
Chemical & water resistant		NS-3232-2	2 1" x 1" x 1/16" Thick
		NS-3264-4	1" x 2" x 1/8" Thick
DIE-CUTTING AVAILABLE, PLEASE INQUIRE.		NS-3264-2	2 1" x 2" x 1/16" Thick
DIE-COTTING AVAILABLE, PLEASE INQUINE.		NS-3296-4	1" x 3" x 1/8" Thick
		NS-3296-2	2 1" x 3" x 1/16" Thick

G-28

Shelf Rests



To calculate shelf length, use the following formula: inside cabinet width - shelf clearance = shelf size



Steel & Flat Shelf Rests

Shown w/Grom sold bel

SPOON SHELF RESTS

		Part #	Finish	Material	А	в	с	D	Shelf Clearance
		R25-228-NI	Bright Nickel	Steel	5mm	5/16″	3/4″	7/16″	1/8″
2	1	R25-228-BRS	Bright Brass	Steel	5mm	5/16″	3/4″	7/16″	1/8″
		R25-228-BZ	Bronze	Steel	5mm	5/16″	3/4″	7/16″	1/8″
	2	R25-128-NI	Bright Nickel	Steel	1/4″	3/8″	7/8″	1/2″	1/8″
2	2	R25-128-BRS	Bright Brass	Steel	1/4″	3/8″	7/8″	1/2″	1/8″
mmet,	3	R25-450NP-SS	Bright Nickel	Steel	7mm	3/8″	15/16″	9/16″	1/8″
elow	3	R25-450BRS-SS	Bright Brass	Steel	7mm	3/8″	15/16″	9/16″	1/8″

STEEL SHELF RESTS w/SOFT BROWN PVC SLEEVE

	Part #	Finish	Material	Α	в	с	D	Shelf Clearance
	R25-300NI	Bright Nickel	Steel w/Brown PVC Sleeve	1/4″	7/16″	1-1/4″	3/4″	1/8″
	R25-300BR	Bright Brass	Steel w/Brown PVC Sleeve	1/4″	7/16″	1-1/4″	3/4″	1/8″
	R25-305NI	Bright Nickel	Steel w/Brown PVC Sleeve	5mm	7/16″	1-1/4″	3/4″	1/8″
	R25-305BR	Bright Brass	Steel w/Brown PVC Sleeve	5mm	7/16″	1-1/4″	3/4″	1/8″

ZINC DIECAST SPOON SHELF RESTS

Part #	Finish	Material	А	в	c	D	Shelf Clearance
SH-700Z	Bright Nickel	Zinc Diecast	1/4″	7/16″	1″	5/8″	1/8″
SH-700B	Bright Brass	Zinc Diecast	1/4″	7/16″	1″	5/8″	1/8″

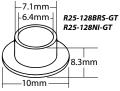
STRAIGHT DOWEL SHELF RESTS

-	Part #	Finish	Material	A	В	с	D	Shelf Clearance
	PSR-02CH	Chrome	Steel	5mm	5/16″	11/16″	N/A	1/8″
	PSR-02BR	Bright Brass	Steel	5mm	5/16″	11/16″	N/A	1/8″

HOLE GROMMETS

· Designed to be used in shelf rest holes as a decorative accent • This accepts a specific size shelf rest, therefore the drill hole will need to be slightly larger NO BROKEN BOXES- 1000 pcs. minimum order

-1	2	Part #	Finish	Material	Pin Diameter	Overall Size
1		R25-450NP-GT	Bright Nickel	Steel	7mm	1/2" Dia. x 1/4" High
-2/		R25-128BRS-GT	Bright Brass	Steel	1/4″	25/64" Dia. x 5/16" High
		R25-128NI-GT	Bright Nickel	Steel	1/4″	25/64" Dia. x 5/16" High
			3			5



Shelf

Clearance

1/8″

D

В

A

С

STEEL PIN SHELF REST w/PLASTIC HOUSING (Smooth)

GLASS SHELF RESTS

Contract of the local division of the local								Shelf
	Part #	Color	Material	Α	В	с	D	Clearance
	R25-728CL	Clear	Brite Nickel Pin w/Polycarbonate Housing	5mm	1/4″	1-1/4″	3/8″	3/16″
	R25-500CL	Clear	Brite Nickel Pin w/H.D.P.E. Housing	5mm	1/4″	11/16″	5/16″	3/16″
	R25-500BR	Brown	Brite Nickel Pin w/H.D.P.E. Housing	5mm	5/16″	5/8″	3/8″	1/8″
	R25-500WH	White	Brite Nickel Pin w/H.D.P.E. Housing	5mm	5/16″	5/8″	3/8″	1/8″

Adjustable Holds 3/16" to 1/4" Glass

Part #

Finish

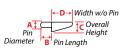
-	SH-138	Brite Nickel	Nickel Plated w/PVC Nonskid Pad	5mm	5/16″	1″	11/16″	
A								
1	Part #	Finish	Material	Α	В	с	D	
¥ I	SH-450	Brite Nickel	Nickel Plated w/PVC Nonskid Pad	3/16″	7/16″	1-1/16″	11/16″	
•								

Material

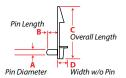
IF YOU ARE LOOKING TO COVER SHELF REST HOLES, SEE PAGE G-5 FOR OUR FASTCAP" SELECTIONS

G-29

Shelf Rests



To calculate shelf length, use the following formula: inside cabinet width - shelf clearance = shelf size $(1 + 1)^{-1}$



Locking Shelf Rests

PLASTIC LOCKING SHELF RESTS (Fluted Pin)

Designed to hold shelves securely in place



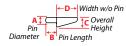
	Part #	Color	Material	Α	В	с	D	Shelf Thickness	Shelf Clearance
1	JPE-301-34-010-1	White	ABS	1/4″	5/16″	2-1/4″	1/2″	3/4″	1/4″
	R25-604-500-CL	Clear	Polycarbonate	1/4″	5/16″	1-3/4″	1/2″	1/2″	7/32″
2	R25-604-625-CL	Clear	Polycarbonate	1/4″	5/16″	1-7/8″	1/2″	5/8″	7/32″
	R25-604-750-CL	Clear	Polycarbonate	1/4″	5/16″	2″	1/2″	3/4″	7/32″
	R25-805-500-CL	Clear	Polycarbonate	5mm	1/4″	1-3/4″	1/2″	1/2″	7/32″
3	R25-805-625-CL	Clear	Polycarbonate	5mm	1/4″	1-7/8″	1/2″	5/8″	7/32″
	R25-805-750-CL	Clear	Polycarbonate	5mm	1/4″	2″	1/2″	3/4″	7/32″
	OPHS-1826-BK	Black	Nylon 6	5mm	15/64″	1-11/16″	1/4″	1/2″	3/16″
4	OPHS-1826-BR	Brown	Nylon 6	5mm	15/64″	1-11/16″	1/4″	1/2″	3/16″
	OPHS-1829-CL	Clear	Polycarbonate	5mm	15/64″	1-11/16″	1/4″	3/4″	3/16″
	R25-244-625WH	White	H.D.P.E	5mm	3/8″	1-5/8″	1/2″	5/8″	7/32″
5	R25-244-750WH	White	H.D.P.E	5mm	3/8″	1-7/8″	1/2″	3/4″	7/32″
	R25-244-750BE	Beige	H.D.P.E	5mm	3/8″	1-7/8″	1/2″	3/4″	7/32″

Institutional & Locking Shelf Rests

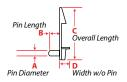
	-									
L	• Over 300 pound sh • For extra support, t	ear test	• Supports • screwed to t	shelf load	s over 5	500 lbs	• Ideal		ial or institution arthquakes	al furniture
A.	Part # R25-BGD-CL	Color Clear	Material Polycarbona	A ite Twin 5n			c D		ss Clearance	
	LOC	KING N	MEDICINE	CABINET	SHE	.F RES	T (Smo	oth)		
	Accept	ts up to 1	/8″ shelf and c	designed so	o that t	he shelf	will not sh	nimmy		
							Shelf	Shelf		
	Part # Cole	or M	laterial	A B	с	D	Thickness	Clearance		
	R25-CK Clea	ar Polyo	carbonate 5N	AM 5/16"	1/2″	1/2″	1/8	3/16″		
7	I	PLASTIC	SHELF LOC	KING SY ds shelf in		- 2 PIEC	CE 32mm	l		
	Part #	Color	Material							
	SH-103113	White	Nylon	5MM						
			GLAS	S SHELF	REST	'S				
in m			01/10			-		Shelf	Shelf	
14 Con	Part #	Color	Material	Α	в	с	D	Thickness	Clearance	
Carlos Carlos	R25-605CL	Clear	H.D.P.E.	1/4″	3/8″	7/8″		3/16″	1/8″	
	R25-806CL	Clear	H.D.P.E.	5mm	3/8″	7/8″	1/2″	1/4″	1/8″	
We have a set of the	1120 00002	cicui	71.D.1.E.	5	5,0	,,5	1/2	., .	170	

IF YOU ARE LOOKING TO COVER SHELF REST HOLES, SEE PAGE G-5 FOR OUR FASTCAP" SELECTIONS

Shelf Rests



To calculate shelf length, use the following formula: inside cabinet width - shelf clearance = shelf size



Spoon & Locking Shelf Rests



STANDARD DUTY SHELF RESTS (Fluted Pin)

	Part #	Color	Material	A	В	с	D	Shelf Clearance
6	R25-470CL	Clear	Lexan	1/4″	11/32″	3/8″	3/8″	7/32″
7	R25-350CL	Clear	Lexan	1/4″	5/16″	1″	1/2″	7/32″
8	R25-241CL	Clear	Polycarbonate	5mm	1/4″	1″	1/2″	7/32″

	EXTRA LONG SHELF REST (Fluted)							Shelf	
	Part #	Color	Material	Α	В	с	D	Clearance	
CONTRACTOR OF STREET, S	R25-471CL	Clear	Polycarbonate	1/4″	3/8″	1/2″	1″	5/64″	

IF YOU ARE LOOKING TO COVER SHELF REST HOLES, SEE PAGE G-5 FOR OUR FASTCAP" SELECTIONS

Cabinet Hardware

Steel Pilaster

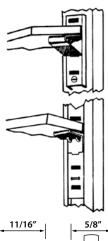
- Bright Zinc Finish
- Surface or recess mount
- Pre-Drilled screw holes & stamped numbers for easy installation
- 5/8"W x 1/8"D
- 1/2" Hole Spacing

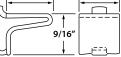


HB101PZ-

Part #	Length
HB101PZ-18	18″
HB101PZ-24	24″
HB101PZ-30	30″
HB101PZ-36	36″
HB101PZ-48	48″
HB101PZ-60	60″
HB101PZ-72	72″
HB101PZ-84	84″
HB101PZ-96	96″
*Mounts with #6 or #	\$8 screws, so







Flat Head Screws

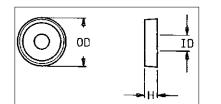
Zinc or Blac	ck • Phill	ips Dr	ive •	Coarse	Thread
	Part #	Finish	Size	Bulk Ctn Qty.	
	SCR-5500FHZ	Zinc	#5 x 1/2"	25,000	
	SCR-5625FHZ	Zinc	#5 x 5/8"	20,000	
	SCR-6500FHZ	Zinc	#6 x 1/2"	20,000	
	SCR-6625FHZ	Zinc	#6 x 5/8"	15,000	
	SCR-6100FHZ	Zinc	#6 x 1″	10,000	
	SCR-6150FHZ	Zinc	#6 x 1-1/2"	10,000	
	SCR-8625FHZ	Zinc	#8 x 5/8"	12,000	
	SCR-8750FHZ	Zinc	#8 x 3/4"	10,000	
	SCR-8100FHZ	Zinc	#8 x 1″	10,000	
	SCR-8150FHZ	Zinc	#8 x 1-1/2"	10,000	
	SCR-1625FHZ	Zinc	#10 x 5/8"	10,000	
	SCR-1750FHZ	Zinc	#10 x 3/4"	8,000	
	SCR-5500FHB	Black	#5 x 1/2"	25,000	
	SCR-5625FHB	Black	#5 x 5/8"	20,000	
	SCR-6500FHB	Black	#6 x 1/2"	20,000	
	SCR-6625FHB	Black	#6 x 5/8"	15,000	
	SCR-8625FHB	Black	#8 x 5/8"	12,000	
	SCR-8750FHB	Black	#8 x 3/4"	10,000	
	SCR-1625FHB	Black	#10 x 5/8"	10,000	
	SCR-1750FHB	Black	#10 x 3/4"	8,000	

Machine Screws/Breakaway Screws

Zinc • Phillips Slotted • Round Head

Part #	Finish	Size	Bulk Ctn Qty.
SCR-8321THZ	Zinc	8 x 32 x 1″	10,000
SCR-8321THZ-BA	Zinc	8 x 32 x 1-3/4"	10,000

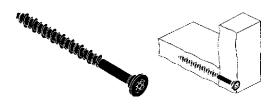
Finishing Washers



COLOR: NATURAL NYLON

	Screw	I	D	c	D	н		
Part #	Size	In.	Mm	In.	Mm	In.	Mm	
CFW-6	6	.143	3.63	.437	11.10	.100	2.54	
CFW-8	8	.171	4.34	.515	13.08	.115	2.92	

Furniture Assembly Fasteners



POSI SCREWS

250 PIECES PER CARTON



Titus

Pan Head Screws

Zinc or Black •

	imps t		Cours
			Bulk
Part #	Finish	Size	Ctn Qty.
SCR-6500PHZ	Zinc	#6 x 1/2″	20,000
SCR-6625PHZ	Zinc	#6 x 5/8"	15,000
SCR-6100PHZ	Zinc	#6 x 1″	10,000
SCR-8500PHZ	Zinc	#8 x 1/2"	15,000
SCR-8625PHZ	Zinc	#8 x 5/8"	12,000
SCR-8750PHZ	Zinc	#8 x 3/4"	10,000
SCR-8100PHZ	Zinc	#8 x 1″	8,000
SCR-1625PHZ	Zinc	#10 x 5/8"	10,000
SCR-1750PHZ	Zinc	#10 x 3/4"	8,000
SCR-1875PHZ	Zinc	#10 x 7/8"	7,000
SCR-1100PHZ	Zinc	#10 x 1"	6,000
SCR-6500PHB	Black	#6 x 1/2"	20,000
SCR-6625PHB	Black	#6 x 5/8"	15,000
SCR-6100PHB	Black	#6 x 1″	10,000
SCR-8500PHB	Black	#8 x 1/2"	15,000
SCR-8625PHB	Black	#8 x 5/8"	12,000
SCR-8750PHB	Black	#8 x 3/4"	10,000
SCR-8100PHB	Black	#8 x 1″	8,000
SCR-1625PHB	Black	#10 x 5/8"	10,000
SCR-1750PHB	Black	#10 x 3/4"	8,000
SCR-1875PHB	Black	#10 x 7/8"	7,000
SCR-1100PHB	Black	#10 x 1"	6,000

Phillips Drive • Coarse Thread



REACH & ROHS

Anchoring Solutions by Toggler



Fast, easy, secure anchoring in ALL building materials — drywall, gypsum board, brick, concrete, block, stone, plaster ... No special tools needed Stronger than any anchor of comparable screw size

TOGGLER[®] BRAND SnapSkru[®] Self Drilling Drywall Anchor

Securely hang alarms, mirrors, bathroom accessories, picture frames, drapery, lighting fixtures, smoke detectors, thermostats, electric boxes, etc.

- Material: Glass Filled Nylon
- Positive "stop" prevents overturning
- · Can be used with a screw gun or hand drill
- · Activates & locks with an audible "pop" indicating correct installation

Part # Description Grip Screw ^ Screws Box TA-0012 SP[™] drywall anchors 3/8"-5/8' #6-#10 50 50

^ # 8 Screw Preferred

#8 x 1 1/2" COMBO HEAD SCREWS INCLUDED IN TA-0012 BOXES. EACH ITEM IS SOLD IN FULL BOXES ONLY - NO BROKEN BOXES

TÖGGLER[®] BRAND SNAPTOGGLE[®] Toggle Bolt

Superior holding for heavy-duty anchoring in hollow walls and ceilings. Use in drywall, concrete block, plaster, tile over drywall, or tile over greenboard.

- Material: Zinc plated carbon steel & high impact polystyrene
- Carry twice the load in a smaller hole than standard wing toggles
- No spinning when used with a screw gun

	J				
Part #	Description	Thread	Drill	Grip	Box
TA-1013	BA™ snaptoggle toggle bolt	3/16"-24	1/2″	3/8"-3-5/8"	100
TA-1014	BB™ snaptoggle toggle bolt	1/4″-20	1/2″	3/8"-3-5/8"	100
TA-1015	BC™ snaptoggle toggle bolt	3/8″-16	3/4″	3/8"-2-1/2"	25
TA-1016	BD™ snaptoggle toggle bolt	1/2"-13	3/4″	3/8"-2-1/2"	25

THREADED BOLTS ARE NOT INCLUDED - EACH ITEM IS SOLD IN FULL BOXES ONLY - NO BROKEN BOXES

TOGGLER[®] BRAND ALLIGATOR[®] Solid Wall Concrete Anchors

- Material: Self-lubricating polypropylene
- Corrosion proof when used with stainless steel screws
- Can be used with a screw gun
- · Fins prevent spinning and countersink in the hole

0.0.0	
again .	

TBS1

TA

Hollow

doors

& thin

panels

Part #	Description	Screw	Drill	Box
TA-3103	AF™ 3/16″ dia. flanged anchors	#4-#10	3/16″	200
TA-3101	AF6™ 1/4″ dia. flanged anchors	#6-#14	1/4″	100
TA-3102	AF8™ 5/16″ dia. flanged anchors	#6-5/16	5/16″	100
TA-3106	AF5 [™] 3/16″ dia. flush mount anchors	#4-#10	3/16"	200
TA-3104	AF6™ 1/4″ dia. flush mount anchors	#6-#14	1/4″	100
TA-3105	AF8™ 5/16″ dia. flush mount anchors	#6-5/16	5/16"	100

EACH ITEM IS SOLD IN FULL BOXES ONLY - NO BROKEN BOXES

TOGGLER[®]Specialty Anchors

- Material: Non-Corrodable polypropylene
- Vibration & shock proof

· Specially designed heads for specialized applications


Part #	Description	Grip	Screw	Drill	Box
TA-1012	TH [®] picture hook anchors	3/8"-1/2"	#6-#14	5/16"	100
TA-1023	TBS1 [™] shelving anchors	3/8"-1/2"	#7 x 1-3/4"	5/16"	50
TA-1022	TBS2 [™] pegboard anchors	3/8"-1/2"	#7 x 1-3/4"	5/16"	50
TA-1024	TBW [™] wire shelf anchors	3/8"-1/2"	#7 x 1-3/4"	5/16"	50

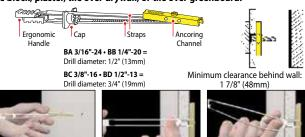
TOGGLER[®]Hollow-Wall Anchors

- Material: Non-Corrodable polypropylene
- Positive locking system provides increased holding strength
- Vibration & shock proof
- Anti-rotation fins prevent spinning in the hole

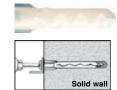
	evene spinning in the fit	one			
Part #	Description	Grip	Screw	Drill	Box
TA-1009	TA® hallow door anchors	1/8"-1/4"	#8-#12	5/16"	100
TA-1010	TB [®] drywall anchors	3/8"-1/2"	#6-#14	5/16"	100
TA-1011	TC [®] drywall anchors	5/8"-3/4"	#6-#14	5/16"	100
TA-1021	TD [®] drywall anchors	1″	#6-#14	5/16"	50
TA-1029	T35 [®] drywall anchors	1-3/8"	#6-#14	5/16"	50

EACH ITEM COMES WITH 3 SETTING KEYS PER BOX - EACH ITEM IS SOLD IN FULL BOXES ONLY - NO BROKEN BOXES applications

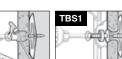




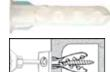
A Series = Flushmount For through-the-fixture anchoring



Anchor expands up to 2x its original length-for high holding values.



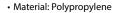
AF Series = Flanged Use where there may be a hollow





Anchor also works if it hits a hidden cavity or hollow in or behind the wall. Screw thread locks into anchor's teeth.

Economy Hollow Wall Anchor




- Color: White
 - **HW-ANCHOR** Grip: 3/8"-7/16" Screw: #9-#13 Drill: 5/16" Box: 100



- Material: Polypropylene
- Used for through the
- fixture mounting
- 1/4" Diameter



Screw Drill Part # STD-ANCHOR #8 1/4" **STD-ANCHOR-6** #6 1/4" SOLD IN BOXES OF 100 - NO BROKEN BOXES



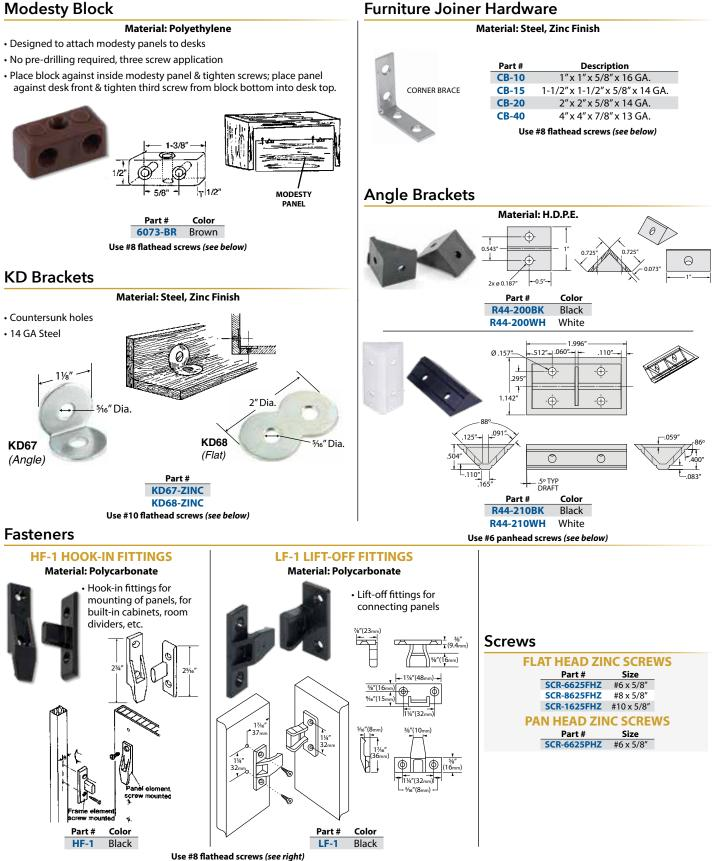
тв

Residentia

drywall

Furniture / Cabinet Joiners & Fasteners

Modesty Block



Striplox

STRIPLOX

Fully Concealed Hidden Joining System

- Material: Glass Reinforced Nylon
- UV and Fire Rated
- Guaranteed to save on production time and labor costs because it's easy to install and you do not need to wait for glue to dry.
- Units can ship knock down. Less money will be spent on transportation.
- Reduce inventory levels on other fastening components when you switch to this system. Very cost effective and requires less fasteners.
- There is no need to buy expensive new tooling because this system allows you to use standard router, screw drivers or CNC machine.



Striplox Pro 23



This connector has over 100 uses and can be used in a variety of applications ranging from large scale Architectural projects to hanging artwork or building floating shelves

Striplox Mini 60



Allows the user to create fully concealed joints.

Striplox 180D



Allows you to easily join tables together at conference venues and restaurants in less then a minute.

Striplox Griplox

Striplox Pro 55

Striplox Mini 120



ls a great alternative to traditional wood biscuits. No more glue, no more waiting time and no more bulge.

For Striplox Starter Kits, See Page G-39



Striplox Clip 50



Designed for small and precise applications, while providing a secure connection in the tightest of places.

Striplox 90D 98



Designed to quickly and easily connect any right angle, miter box and flush joints.

Striplox Megalox



Megalox is ideal for bench, table top installations with mitre joints, T joints or box joints.





Striplox Pro 23 & 55

- Type of Application: Ceiling panels, acoustic panels, timber battens, floating shelves, furniture, bookcases, mirrors, RV and marine, exhibition/tradeshow events, shop fitting displays and signage.
- Connection: Male and female, ideally male is mounted to the wall, ceiling or other surfaces.
- Designed for panels, frames or components. This hidden mounting system delivers a flawless finish with a perfect alignment every time.
- Very strong and durable and will support the load capacity evenly over the entire product.
- Cabinetry or panels can be fitted permanently or removed and re-used with ease.
- 2 sizes to choose from with slim design for easy concealment.
- Mounting Options: Horizontal, Vertical and Ceiling Mount · Board or Panel Materials To Use: Solid Wood, MDF, Composite Materials, Aluminum, Acrylic and More
- · Lock Tab: Lock tab for permanent mounting or remove when repeated access is needed.

Part #	Description	Color
SPX-P23	Striplox Pro 23	Black
SPX-P55	Striplox Pro 55	Black

See Mounting Accessories On Page G-36



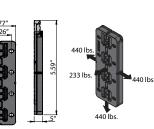
- Lift Clearance (Direction of Travel): 1/2" (12.7mm)
- Projection- Surface Mounted: .38" (9.5mm) · Projection- Recessed Mounted: Sits flush against the wall
- Projection- Set Back Mounted: .08" to .30"
- Size of Screws: #8 x 5/8"

242 lbs

- # of Screws: 5 pieces · Screw Adjustment: Yes
- 32MM Compatible



- Lift Clearance (Direction of Travel): 3/4" (19mm)
- Projection- Surface Mounted: .50" (12.8mm)
- · Projection- Recessed Mounted: Sits flush against the wall
- Projection- Set Back Mounted: .15" or .35"



- Size of Screws: #8 x 5/8"
- # of Screws: 16 pieces · Screw Adjustment: Yes
- 32MM Compatible

Striplox Clip 50

- Type of Application: Wall, cabinetry, commercial panels, acoustic panels, signage, exhibition & shop fitting.
- Connection: Male and female, ideally male is mounted to the wall, ceiling or other surfaces.
- Its unique design allows you to mount your products to uneven walls.
- Can be screw or glue mounted.
- Stronger then many panel mounting options on the market today.
- Mounting Options: Horizontal, Vertical and Ceiling Mount
- Board or Panel Materials To Use: Solid Wood, MDF, Composite Materials, Aluminum, Acrylic and More
- Lock Tab: Lock tab for permanent mounting or remove when repeated access is needed.
 - Lift Clearance (Direction of Travel): 1/4" (6.4mm) • Projection- Surface Mounted: .38" (9.5mm)
- Size of Screws: #8 x 5/8" • # of Screws: 4 pieces

32MM Compatible

- Projection- Recessed Mounted: Sits flush against the wall
- Projection- Set Back Mounted: .125" to .25"

Part #	Color
SPX-C50	Black

See Mounting Accessories On Page G-38



275 lbs

Striplox Pro 23

Striplox



198 lbs

Striplox Mini 60 & 120

- Type of Application: Commercial, domestic and architectural furniture, wardrobe closets, cabinetry, framing of artwork and mirrors, RV and marine fit outs and locker room.
- Connection: Male and female mortised into position.
- Replaces the need to use biscuit joints, fasteners or cam dowels. This saves time on labor with a quick and easy install. Completely hidden joint.
- The connectors produce a tight and strong joint either in permanent or reversible applications.
- Will not interfere with substrate finishes, such as veneers and paint.
- Mounting Options: Horizontal, Vertical and Lock Up Mount
- · Board or Panel Materials To Use: Solid Wood, MDF and Other Composite Materials

Part #	Description	Color
SPX-M60	Striplox Mini 60	Black
SPX-M120	Striplox Mini 120	Black

See Mounting Accessories On Page G-38

Striplox 90D 98

- Type of Application: Bulk head and kickboard, furniture, shop fitting displays and signage, exhibition and tradeshow events.
- Connection: Male and female, ideal male is mounted to the wall ceiling or other surface. Surface mounted ideal for any right angle.
- This patented design pulls the substrate firmly together to form a strong and tight joint in one simple action by distributing the loads evenly over the entire connector and joint.
- The joint is not visible once the cover is snapped into place.
- Can create a perfect 90 degree angle.
- Mounting Options: Horizontal, Vertical and Side Mount
- Board or Panel Materials To Use: Solid Wood, MDF and Other Composite Materials
- Lock Tab: Cannot be removed, but can be overridden when you start the connection from the beginning of the clip.

	Part #	Color
•	SPX-90DBK	Black
Α	SPX-90DWH	White
В	SPX-90DBK-51	Black

See Mounting Accessories On Page G-38

Striplox Griplox

- Type of Application: Anywhere traditional wood biscuits are used.
- Connection: Knock in (no glue required) std NO.20 biscuit slot.
- Easy to install, use standard biscuit cutter and simply knock in with a hammer.
- Unique gripping spikes on the front and back secure your project in place without glue.

Board Depth: .394'

- Mounting Options: Horizontal & Vertical
- Board or Panel Materials To Use: Solid Wood, MDF and Other Composite Materials

Color
Black

See Mounting Accessories On Page G-38

- Lift Clearance (Direction of Travel): 11/16" (17mm) Projection- Surface Mounted: 1"
- Size of Screws: #8 x 5/8"
- # of Screws: 6 pieces
- 32MM Compatible



Board Depth: .394"



76 lbs 220 lbs • Lift Clearance (Direction of Travel): 5/16" (8mm)

Striplox Mini 60

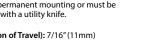
2.65



Lock Tab: Lock tab for permanent mounting or must be sanded off or sliced off with a utility knife.

- · Board Depth: .394"
- Lift Clearance (Direction of Travel): 7/16" (11mm)
- 4.88 440 lbs. 322 lbs

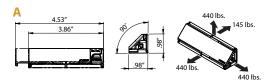
Striplox Mini 120

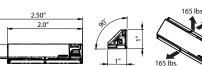


В

· Projection- Recessed Mounted: Fully Concealed Joints

322 lbs 262 lbs



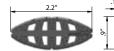


440 lbs

22 lbs



 Projection- Recessed Mounted: Fully concealed joints









Striplox 180D

- Type of Application: Conference room tables, kitchen and benchtop tables, workstations, retail displays, signage and large exhibition displays.
- Connection: Male and female, ideally male is mounted to the wall, ceiling or other surfaces.
- Primarily used when you need to join items at 180 degrees.
- · Can be used even when board is already laminated.
- Very secure connection. The round disc locks closed by hand. Some force is required to unlock.
- Mounting Options: Horizontal, Vertical and Under Mount
- Board or Panel Materials To Use: Solid Wood, MDF and Other Composite Materials
- Lock Tab: Must add a screw in designated hole to make permanent.

Part #	Color
SPX-180D	Black

- Board Depth: 3/4"
- Projection- Surface Mounted: 1/2"
 Size of Screws: #8 x 5/8"
- See Mounting Accessories Below

Striplox Megalox

- Type of Application: Bathroom, office, toilet or locker room partitions and bench top waterfalls.
- Connection: Male and female mortised into position.
- When creating a waterfall, saves time and because there is no glue to dry.
- Will allow you to create a perfect alignment.
- Can support heavy panels, 650 lbs. when used vertically.
- Mounting Options: Horizontal, Vertical and Lock Up Mount
- Board or Panel Materials To Use: Solid Wood, MDF and Other Composite Materials

Part #

- Lock Tab: Lock tab for permanent mounting or must be sanded off or sliced off with a utility knife.
 - Board Depth: 3/4"
 - Projection- Recessed Mounted: Fully concealed joints Size of Screws: #8 \times 5/8"
- # of Screws: 6 pieces
 Screw Adjustment: Yes

• # of Screws: 6 pieces

32MM Compatible

32MM Compatible



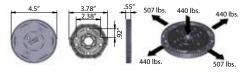
Color

See Mounting Accessories Below

Accessories









352 lbs

650 lbs

330 lbs



Striplox Starter Kits

43 PIECE BASIC STARTER KIT



Kit Includes:

- 4 Pcs. Striplox Pro 55
- 4 Pcs. Striplox Pro 23
- 4 Pcs. Striplox Clip 50
- 4 Pcs. Striplox 90D, 98mm White
- 4 Pcs. Striplox Mini 60mm
- 4 Pcs. Striplox Mini 120mm
- 4 Pcs. Striplox Mega-Lox
- 2 Pcs. Striplox 180D
- 10 Pcs. Striplox Griplox Biscuits
- 1 Pc. Pro 55 Jig
- 1 Pc. Clip 50 Jig
- 1 Pc. Pro 23 Jig
- 1 Carry Case





78 PIECE BASIC STARTER KIT



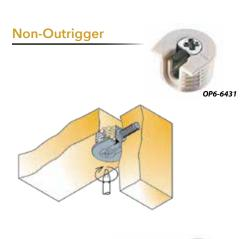
Kit Includes:

- 6 Pcs. Striplox Pro 55
- 6 Pcs. Striplox Pro 23
- 6 Pcs. Striplox Clip 50
- 6 Pcs. Striplox 90D, 98mm White
- 12 Pcs. Striplox Mini 60mm
- 6 Pcs. Striplox Mini 120mm
- 6 Pcs. Striplox Mega-Lox
- 4 Pcs. Striplox 180D
- 20 Pcs. Striplox Griplox Biscuits
- 2 Pcs. Pro 55 Jig
- 2 Pcs. Clip 50 Jig
- 2 Pcs. Pro 23 Jig
- 1 Carry Case

Part # SPX-SKIT-D



System 6: Quickfit Connectors





20mm SYSTEM 6 HOUSING

MATERIAL: Nylon / Zinc

- Works with 16mm & 19mm panels
- Drop-On application
- "Klix" locking system provides a strong, vibration proof connection
- Compatible with all screw-in and Quickfit System6 dowels
- Ideal for high volume production case goods, closets & garage storage systems
- No edge boring required
- Available in Almond AL, Black BK, Brown BR, Candlelight CN, Silver SL & White WH

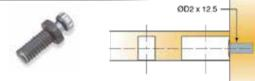
AL	BK	BR	CN	SL	WH
Part #	Diameter	Туре	Access	Color	Pieces Per Carton
OP6-6387-AL	. 19mm	Non-Outrigger	Drop-On	Almond	2500
OP6-6387-BK	19mm	Non-Outrigger	Drop-On	Black	2500
OP6-6387-BR	19mm	Non-Outrigger	Drop-On	Brown	2500
OP6-6387-CN	19mm	Non-Outrigger	Drop-On	Candlelight	2500
OP6-6387-SL	. 19mm	Non-Outrigger	Drop-On	Silver	2500
OP6-6387-WI	19mm	Non-Outrigger	Drop-On	White	2500
OP6-6397-AL	. 19mm	Outrigger	Drop-On	Almond	1250
OP6-6397-BK	19mm	Outrigger	Drop-On	Black	1250
OP6-6397-BR	19mm	Outrigger	Drop-On	Brown	1250
OP6-6397-SL	. 19mm	Outrigger	Drop-On	Silver	1250
OP6-6397-WH	19mm	Outrigger	Drop-On	White	1250
OP6-6431-CN	16mm	Non-Outrigger	Drop-On	Candlelight	2500
OP6-6431-WH	16mm	Non-Outrigger	Drop-On	White	2500
OP6-6435-AL	. 16mm	Non-Outrigger	Side Entry	Almond	2500
OP6-6435-BK	16mm	Non-Outrigger	Side Entry	Black	2500
OP6-6435-BR	16mm	Non-Outrigger	Side Entry	Brown	2500
OP6-6435-WH	16mm	Non-Outrigger	Side Entry	White	2500
OP6-6437-BK	19mm	Non-Outrigger	Side Entry	Black	2500
OP6-6437-BR	19mm	Non-Outrigger	Side Entry	Brown	2500
OP6-6437-CN	19mm	Non-Outrigger	Side Entry	Candlelight	2500
OP6-6437-WH	19mm	Non-Outrigger	Side Entry	White	2500
OP6-6439-AL	. 16mm	Outrigger	Drop-On	Almond	1250
OP6-6439-CN	16mm	Outrigger	Drop-On	Candlelight	: 1250

System 6: Quickfit Dowels

- Zinc construction
- For panel-to-panel and back-to-back applications
- Works with all System 6 housing
- Depth stop collar for accurate insertion

and a state	Part #	Drill Length For Dowel Thread	Finish	Pieces Per Carton
Cher	OPHS-6402	(8mm) 0.315"	Zinc	5000
OPHS-6402	OPHS-6406	(11.5mm) 0.45"	Zinc	5000
Double Ended Dowel	50			Pieces
10		Part #	Finish	Per Carton
		OP6-6416	Zinc	1000
A.				

Expandable Dowel



- Simply slide into pre-drilled 5mm hole
- The dowel expands in the hole as the housing cam is rotated
- Can quickly and easily be moved to a different location without damaging panels

		Pieces
Part #	Finish	Per Carton
OPHS-6408	Zinc	5000

G-40

System 5: Cam & Dowels

15mm Cam

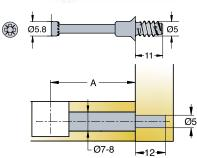
- Zinc construction (OP5-5644B: Zinc/Nylon)
- For 15/16mm & 18/19mm panel thickness
- "Klix" locking feature provides a strong vibration proof connection
- · Linear cam profile results in smooth easy cam rotation & dowel pull up

	Panel	Drilling		Pieces
Part #	Thickness	Depth	Finish	Per Carton
OP5-5644B	15/16mm	(12mm) 0.50″	Black	2000
OP5-5644Z	15/16mm	(12mm) 0.50"	Zinc	2000
OP5-5656Z	18/19mm	(14mm) 0.55″	Zinc	2000

Combi Dowel

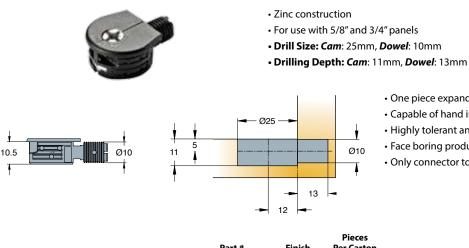


- Zinc /Steel construction
- Greater resistance to torsion and pull out
- "Klix" locking feature provides a strong vibration proof connection
- Twinstart thread for faster and reliable insertion
- Suitable for use with all 12mm & 15mm cams



Part #	Thread Length	Drilling Depth	Drilling Distance [A]	Finish	Pieces Per Carton
OP5-9423Z	(11mm) 0.433"	(12mm) 0.472"	(24mm) 0.945"	Zinc	2000
OP5-9424Z	(11mm) 0.433″	(12mm) 0.472"	(34mm) 1.339"	Zinc	2000

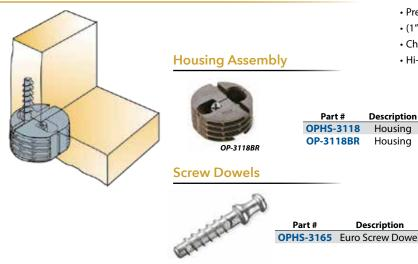
System 4: Quickloc



- One piece expanding connector
- Capable of hand insertion
- · Highly tolerant and tightens in less than one turn
- Face boring product with high degree of drilling tolerance
- Only connector to provide pull-up of cabinet panels when tightened

		Pieces
Part #	Finish	Per Carton
OP4-6802-BK	Black	1500
OP4-6802-DB	Dark Brown	1500
OP4-6802-WH	White	1500

System 3: Fasteners for Face & Edge Boring



6					
	Part #	Description	Finish	Material	Pieces Per Carton
	OPHS-3165	Euro Screw Dowel	Zinc	Steel	1000

Finish

White

Brown

· 2-Component, 1-Turn lock system • Pre-assembled for consumer convenience • (1") 25mm dia. housing x (1/2") 12.5mm depth

Choice of dowels to suit drilling

• Hi-Lo screw feature for faster insertion

Material

Nylon

Nylon

Pieces

Per Carton

2500

2500

Furniture Dowels

Modesty Block Dowels

Window Shutter Pins

Standard Shutter Pin

Material: Polyethylene

- Moisture Resistant
- No glue necessary
- Self Locking



Furniture Joiner Hardware

Material: Nylon*

- For joints stronger than the wood or wood product itself
- Reduces assembly time
- · Insert manually or with most doweling machines
- Not affected by humidity less likely to jam insertion equipment
- Forced fit no glue necessary



*R25-147	6mm x 1-1/8″	Natural
R25-604	8mm x 1-1/2"	Natural
R25-860	8mm x 1-1/2"	Natural

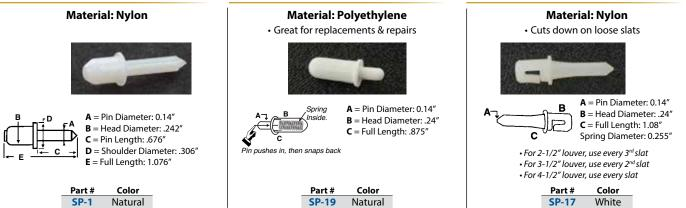
* 33% Glass Filled Nylon

Tension Control Shutter Pin

ELIMINATES GLUING

& CLAMPING

litus



Retractable Shutter Pin

OUTWATER INDUSTRIES, INC. • www.outwater.com



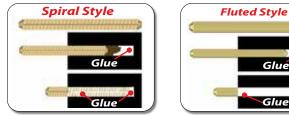
White Birch *Available Fluted or Spiral

(*Please Specify Fluted or Spiral When Ordering)

• Kiln Dried To 6-8% Moisture

Which pin is better, Spiral or Fluted?There is no real answer as to which pin offers better holding power. While some manufacturers dowel-inserting machinery may advise which groove suits its machinery better, both pins offer excellent dispersion of glue

as well as excellent bonding qualities.



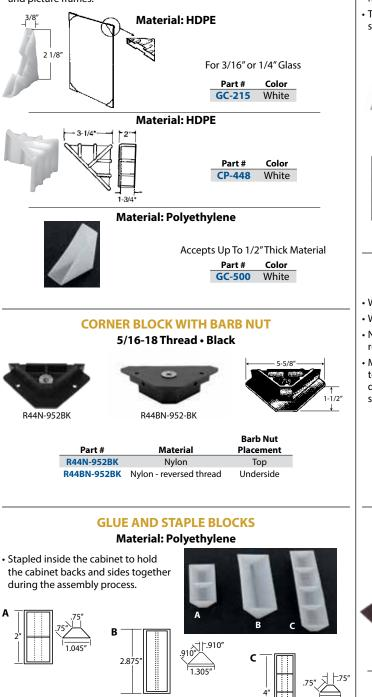
	SIZE: 1/4'	" <i>x 1"</i> (*Fluteo	or Spiral)			
PART #	R25-2510C*	R25-2510M*	R25-2510B-*-BX (Bulk)			
QUANTITY	100 Pcs./Bag	1,000 Pcs./Bag	38,700 Pcs.			
9	SIZE: 1/4" x	c <i>1-1/2"</i> (*Flu	ted or Spiral)			
PART #			R25-2515B-*-BX (Bulk)			
QUANTITY		1,000 Pcs./Bag				
20/11/11	100 T C3./ Dug	1,000 T C3./ Dug	2 1,000 1 05.			
		c <i>1-3/4"</i> (*Flut				
PART #			R25-2517B-*-BX (Bulk)			
QUANTITY	100 Pcs./Bag	1,000 Pcs./Bag	21,000 Pcs.			
	SIZE: 1/4	‴ x 2 ″ (*Fluted	or Spiral)			
PART #	R25-2520C*	R25-2520M*	R25-2520B-*-BX (Bulk)			
QUANTITY	100 Pcs./Bag	1,000 Pcs./Bag	18,000 Pcs.			
•	····	,	1			
		″ 🗴 1 ″ (*Fluted				
PART #	R25-3710C*	R25-3710M*	R25-3710B-*-BX (Bulk)			
QUANTITY	100 Pcs./Bag	1,000 Pcs./Bag	25,000 Pcs.			
		c 1-1/4" (*Flut				
PART #	R25-3712C*		R25-3712B-*-BX (Bulk)			
QUANTITY	100 Pcs./Bag	1,000 Pcs./Bag	23,000 Pcs.			
2	SIZE: 3/8″ x	c <i>1-1/2"</i> (*Flu	ted or Spiral)			
PART #	R25-3715C*	R25-3715M*	R25-3715B-*-BX (Bulk)			
QUANTITY	100 Pcs./Bag	1,000 Pcs./Bag	20,000 Pcs.			
9	SIZE: 3/8″ x	c <i>1-3/4"</i> (*Flut	ted or Spiral)			
PART #			R25-3717B-*-BX (Bulk)			
		1,000 Pcs./Bag				
	100 1 co., bug	1,000 i coi, bug				
		‴ x 2 ″ (*Fluted				
PART #		R25-3720M*	R25-3720B-*-BX (Bulk)			
QUANTITY	100 Pcs./Bag	1,000 Pcs./Bag	13,000 Pcs.			
2	SIZE: 3/8″ x	c <i>2-1/2"</i> (*Flut	ted or Spiral)			
PART #		1	R25-3725B-*-BX (Bulk)			
QUANTITY	100 Pcs./Bag	1,000 Pcs./Bag	10,000 Pcs.			
		x 1-1/2" (*Flu				
PART #		R25-4315M*	R25-4315B-*-BX (Bulk)			
QUANTITY	100 Pcs./Bag	1,000 Pcs./Bag	15,000 Pcs.			
S	IZE: 7/16"	x <i>1-3/4"</i> (*Flu	uted or Spiral)			
PART #		R25-4317M*	R25-4317B-*-BX (Bulk)			
		1,000 Pcs./Bag	,			
		.,000 i C3./ Dug	12,000 1 C3.			

	SIZE: 7/16	5″ x 2″ (*Fluted	d or Spiral)
PART #	R25-4320C*	R25-4320M*	R25-4320B-*-BX (Bulk)
QUANTITY	100 Pcs./Bag	1,000 Pcs./Bag	10,000 Pcs.
S	IZE: 7/16"	<i>x 2-1/2"</i> (*Flu	ited or Spiral)
PART #		R25-4325M*	R25-4325B-*-BX (Bulk)
QUANTITY	100 Pcs./Bag	1,000 Pcs./Bag	8,500 Pcs.
		5″ x 3″ (*Fluteo	
PART #	R25-4330C*	R25-4330M*	R25-4330B-*-BX (Bulk)
QUANTITY	100 Pcs./Bag	1,000 Pcs./Bag	7,000 Pcs.
			e • • •
D4 D7 "		‴ x 2″ (*Fluted	
PART #	R25-5020C*	R25-5020M*	R25-5020B-*-BX (Bulk)
QUANTITY	100 Pcs./Bag	1,000 Pcs./Bag	8,000 Pcs.
	5175.1/7/	イン 1/フッパ (*Eluit	ed or Spiral)
PART #	R25-5025C*	c 2-1/2" (*Flut R25-5025M*	R25-5025B-*-BX (Bulk)
QUANTITY	100 Pcs./Bag	1,000 Pcs./Bag	6,000 Pcs.
QUANTIT	TOUP CS./ Day	1,000 FCS./ Day	0,000 FCS.
	SIZE: 1/2	" x 3" (*Fluted	or Spiral)
PART #	R25-5030C*		R25-5030B-*-BX (Bulk)
QUANTITY		1,000 Pcs./Bag	
		.,	
	N	IETRIC SIZES	
			ta di an Casina I)
		x 25mm (*Flu	
PART #	R25-6250C*	R25-6250M*	R25-6250B-*-BX (Bulk)
QUANTITY	TOU PCS./Bag	1,000 Pcs./Bag	44,000 Pcs.
	17E.6mm	x <i>30mm</i> (*Flu	ted or Spiral)
PART #	R25-6300C*	R25-6300M*	R25-6300B-*-BX (Bulk)
QUANTITY		1,000 Pcs./Bag	35,400 Pcs.
QUANTI	1001C3./Dug	1,0001 C3./ Dug	55,700103.
S	IZE: 8mm	x <i>30mm</i> (*Flu	ted or Spiral)
PART #	R25-8300C*	R25-8300M*	R25-8300B-*-BX (Bulk)
QUANTITY	100 Pcs./Bag		
	J	,	· · · · · · · · · · · · · · · · · · ·
S	IZE: 8mm	x 32mm (*Flu	ted or Spiral)
PART #	R25-8320C*	R25-8320M*	R25-8320B-*-BX (Bulk)
QUANTITY	100 Pcs./Bag	1,000 Pcs./Bag	20,000 Pcs.
S	IZE: 8mm	x 35mm (*Flu	ted or Spiral)
PART #	R25-8350C*	R25-8350M*	R25-8350B-*-BX (Bulk)
QUANTITY	100 Pcs./Bag	1,000 Pcs./Bag	20,000 Pcs.

Plastic Cabinet Components

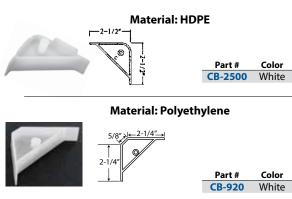
CORNER PROTECTORS

Designed to protect vulnerable corners of mirrors, cabinet doors and picture frames.



CORNER BRACES

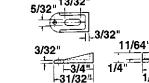
- Designed to strengthened and stabilize the cabinet during the manufacturing process.
- To be installed in the top section of the base cabinet and aid in securing the countertop.



PLASTIC WEDGE & DOOR STOP

Material: HDPE

- · Wedges are used to assure proper positioning of hinged doors
- Wedges guide doors when case is out of alignment
- Neat appearance, assures doors stay closed, economical & does not require finishing.
- May be installed at top or bottom of all doors, side of single doors.

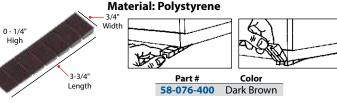


 Part #
 Color

 R50-441DBR
 Dark Brown

 R50-441WH
 White

BREAK-AWAY PLASTIC FURNITURE WEDGE



FLOOR GLIDE AND PROTECTOR

- Material: Polyethylene
- Staple to underside of cabinets or furniture
 Prevents damage to cabinets during handling and
- transportation.
- 1/4" (60mm) of clearance between cabinet and floor
 Part # Color Size

R32-737 Natural 1-1/2"

1.045



G-44

Part #

R44-250

R44-300

R44-400 White

Α

В

С

Color

White

White

Size

2″

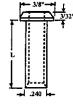
3″

4″

RATCHET ASSEMBLY POST & SCREW

REACH & ROHS

- Polypropylene
- Simply press together these screws with serrated pins for fast and easy assembly
- · Works with flat panels, punched papers, key cases, catalogs, etc.
- Not intended for applications requiring removable/reusable fasteners!
- Usable in corrosive environments
- Will not mark or mar most surfaces



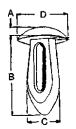


Natural Nylon Arrow Clips

Fasteners



- Natural Nylon is off-white in color
- Molded natural nylon fasteners offer an inexpensive fast method to hand assemble metal, wood and plastic composition or any other thin gauge materials.
- Reusable
- Specially designed body compresses through a pre-punched hole and springs back to shape, locking the assembled parts securely.
- Provides a vibration, abrasion and corrosion resistant connection.
- Electrically insulating







Part #	Hole Size	Panel Thickness Range	Head Dia. 'D'	Head Height 'A'	Length 'B'	Clip Dia. 'C'
AC-001	.182/.192	.062/.125	.360	.060	.400	.225
AC-003	.151/.161	.062/.125	.280	.040	.390	.196
AC-006	.182/.192	.310/.330	.370	.060	.540	0.225
AC-009	.250/.260	.125/.187	.484	.060	.575	.290
AC-015	.118/.122	.062/.125	.280	.060	.390	.150
AC-016	.250/.260	.360/.380	.610	.065	.810	0.286

OTHER SIZES AVAILABLE - PLEASE INQUIRE

Plastic Fasteners

ROW BOAT FASTENERS

Material: HDPE Black & White

- Fits hole size 1/4"
- Fits work thickness 1/4"



Part # Color CF8-20BK Black CF8-20WH White



Hole

Size

3/16"

3/16"

3/16"

3/16"

Material: Nylon Black, White & Gray

Color

Black

White

Black

White

Used for one-time applications & is purposely difficult to remove

PF8-16BK

		Hole		Head	Work
Part #	Color	Size	Shaft	Dia.	Thickness
PF8-16BK	Black	1/4"	1/2"	11/16"	.180220
PF8-16WH	White	1/4"	1/2"	11/16"	.180220
PF8-20BK	Black	1/4"	5/8"	11/16"	.180380
PF8-20WH	White	1/4"	5/8"	11/16"	.180380
PF8-20GY	Gray	1/4"	5/8"	11/16"	.180380
PF8-24BK	Black	1/4"	3/4"	11/16"	.180570
PF8-28BK	Black	1/4"	7/8"	11/16"	.180700
PF8-32BK	Black	1/4"	1"	11/16"	.180820

CANOE FASTENERS	

Head

Dia.

13/32"

13/32"

27/64"

27/64"

Material: Celcon

Black & White

Shaft

5/8"

5/8"

5/8"

5/8"



Part #

PF6-20BK

PF6-20WH

PF6-31BK

PF6-31WH



Work Thickness

.228

.228

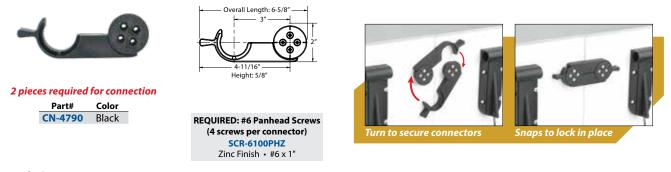
.325

.325

Table Essentials

Table Connector





Modular Furniture Connector





Table Aligners



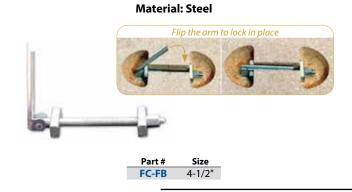
Table Pins

Material: HDPE

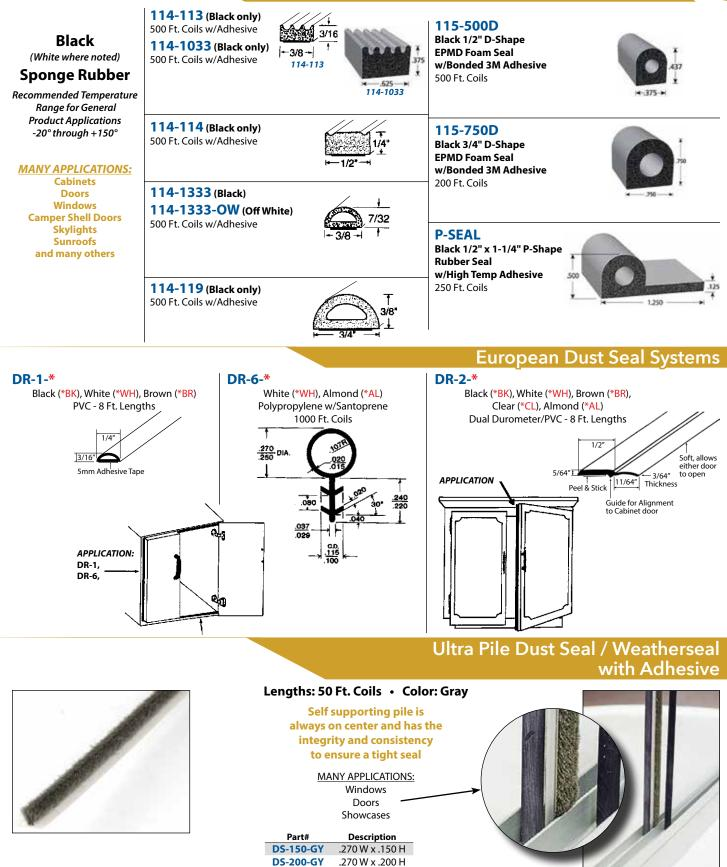
- Self-lubricating for easy, smooth action; will not swell, shrink, check or rust
- No glue required
- Finishing materials will not adhere to the pin; will not mar fine table surfaces
- Table pins are also used for top & bottom glides for sliding doors



Flip Bolt Connector



Rubber-Seals[®] w/ Peel & Stick



7" FLAT OR 3-D

THIS IS OUR MOST POPULAR AND VARIED LINE OF SWIVELS. 7" SQUARE PLATES HAVE SLOTS ON 5-1/4" CENTERS. 12 GAUGE STEEL. PITCH AVAILABLE IN FLAT, 3°. NOTE: FLAT SWIVELS ARE FOR CHAIRS WITHOUT BACKS, 3-D SWIVELS ARE FOR CHAIRS WITH BACKS.

Top & Bottom Plates, 5-1/4" Slotted Centers 7 Square Plate 12 Gauge Steel **Pieces Per Carton: 16**

T712F (FLAT) **T712** (3-D)



Standard Swivel Used On Entire Trendler Pedestal Base Line. May Be Used In Conjunction With 3-1/4" Weld Plates. Four 1/4"-20 Threaded Holes On 2-1/2" Centers. **Pieces Per Carton:** 25 Weight Each: 2.50 Lbs. TRB3 (FLAT) ALSO AVAILABLE 3-1/4" WELD PLATE: **TP325**



Revolving Turntables

STEEL LAZY SUSANS

- Only 5/16" Thick (Can be recessed into surfaces for 1/8" thickness).
- Large, Full Ball Race For Maximum Stability & Smooth Gliding Rotation.
- 360° Interlock Prevents Separation.
- Electro Zinc Coated For Rust Resistance.
- Orders for less than the carton quantity are subject to a broken box fee.
- Made in the USA.

Part #	Size	Center Hole Dia.	Weight Capacity	Approx. Top Dia.	Carton Quantity
S8-300C	3″ Sq.	1-1/4″	200 lbs.	Up to 18"	100
S8-400C	4″ Sq.	2-5/32"	300 lbs.	12" - 25"	100
S8-600C	6″ Sq.	4-11/16″	500 lbs.	15″ - 30″	100
S8-900C	9″ Dia.	4-1/2"	700 lbs.	17" - 35"	25
S8-1200C	12″ Dia.	6-9/32″	1000 lbs.	20" & Over	25





ALUMINUM LAZY SUSANS



	Diam	eter	er		Outer			Inner		
Do 114 #	Outside	Inside	Height	Load	Center to Center	Thru	Deda	Center to Center	Thru	Deale
Part #	A	B	<u> </u>	Rating	E	Holes	Pads	G	Holes	Pads
S8L-1200C	12″	10″	9/16″	265 lbs.	11″	0	6	10″	3	6
S8L-1600C	16″	13″	9/16″	350 lbs.	15″	0	6	14″	3	6
S8L-1800C	18″	15″	9/16″	395 lbs.	16″	4	8	15″	6	6
S8L-2400C	24″	21″	5/8″	485 lbs.	23″	0	10	21″	4	8

every turn!

COLOR - BLACK

- Constructed of durable nylon or polypropylene knobs with zinc plated steel studs and inserts
- Designed for economical, light-duty securing and clamping applications
- Resistant to water and solvents



Style	Part #	Diameter	Thread Size	Туре	Stud Length	Material
	S7-F10BK	1.575"	5/16-18	Female	N/A	Polypropylene
	S7-F15BK	2.36"	5/16-18	Female	N/A	Polypropylene
	S7-F14BK	1.575"	1/4-20	Male	1.375"	Polypropylene
1	S7-F17BK	1.575"	5/16-18	Male	.50"	Polypropylene
	S7-F18BK	1.575"	5/16-18	Male	.75"	Polypropylene
	S7-F19BK	1.575"	5/16-18	Male	1.375"	Polypropylene
	S7-F20BK	2.36"	5/16-18	Male	.50"	Polypropylene
	S7-F21BK	2.36"	5/16-18	Male	.75"	Polypropylene
	S7-N12BK	1.575"	1/4-20	Female	N/A	Polypropylene
	S7-N13BK	2.36"	5/16-18	Female	N/A	Polypropylene
	S7-N22BK	1.575"	1/4-20	Male	.75"	Polypropylene
	S7-N23BK	1.575"	1/4-20	Male	1.375"	Polypropylene
2	S7-N24BK	1.575"	5/16-18	Male	.50"	Polypropylene
2	S7-N25BK	1.575"	5/16-18	Male	.75"	Polypropylene
	S7-N26BK	1.575"	5/16-18	Male	1.00"	Polypropylene
	S7-N27BK	1.575"	5/16-18	Male	1.375"	Polypropylene
	S7-N28BK	2.36"	5/16-18	Male	.75"	Polypropylene
	S7-N29BK	2.36"	5/16-18	Male	1.50"	Polypropylene
	S7-K14BK	1.575"	5/16-18	Female	N/A	Polypropylene
	S7-K15BK	2.36"	5/16-18	Female	N/A	Polypropylene
	S7-A30BK	1.575"	1/4-20	Male	.75"	Polypropylene
	S7-A31BK	1.575"	1/4-20	Male	1.375"	Polypropylene
3	S7-A32BK	1.575"	5/16-18	Male	.75"	Polypropylene
	S7-A33BK	1.575"	5/16-18	Male	.50"	Polypropylene
	S7-A35BK	1.575"	5/16-18	Male	1.50"	Polypropylene
	S7-A36BK	2.36"	5/16-18	Male	.75"	Polypropylene
	S7-A37BK	2.36"	5/16-18	Male	1.50"	Polypropylene
4	S7-I31BK	2.50"	1/4-20	Female	N/A	Nylon
5	S7-J21BK	1.375"	1/4-20	Male	.75"	Nylon

Fastcap[®] Adhesives



2P10 ADHESIVE KIT



2P-10 is a two-part ten-second adhesive. Just apply the adhesive, then spray the activator and stick it together for a strong permanent bond. Its greatest benefits are its speed and strength.

Kit Includes:

- (1) 2.25 oz. Thin for filling micro cracks
- (1) 2.25 oz. Medium for use on smooth surfaces such as laminate
- (1) 2.25 oz. Thick for use on porous surfaces such as particle board
- (1) 2.25 oz. Jel all purpose application. Will not run on vertical surfaces
- (1) 2 oz. Activator
- (1) 2 oz. Adhesive debonder
- (5) Mirco tips
- (2) Brushes
- (1) Pump spray top



16 OZ. GLUE BOTTLE

The Glübot[™] is designed with a 2-chamber system that pushes glue from the bottom up through the secondary side chamber which ensures fresh glue every time.

- Replaceable tips and cap storage
- Dispenses glue from the bottom first
- Includes: 1 Blade Tip, 1 Yorker Tip, 1 Red Cap

Great for...Yellow glue, wood glue and other liquids



2P10 ADHESIVE ACTIVATOR

12 oz. aerosol can of adhesive activator produces a ten-second bond time when used with 2P-10 adhesives.

2P10-SOLO-ACT

3M[™] Flexible Adhesive



30 NF FASTBOND[™] CONTACT ADHESIVE, GREEN (PROTECT FROM FREEZING)

Fastbond[™] brand adhesives are industrial-quality products designed to provide innovative answers to a wide variety of non-structural bonding problems. (TECHNICAL INFO AVAILABLE UPON REQUEST)

A water dispersed high strength contact adhesive that changes color from blue to green when dry. Has high coverage, a long bonding range and good heat resistance. Can be used to bond foamed plastics, plastic laminate, wood, plywood and wood veneer, and canvas to themselves and each other, as well as for postforming operations. Meets requirements of MIL-A-24179-A. Non-flammable in the wet state.

		Case
Part #	Size	Quantity
4276-Q	Quart	12
4276-G	Gallon	4
4276-P	5 Gallon Pail	-

Double Coated Adhesive Tapes



High-strength Scotch[™] VHB tapes are used throughout the industry today to replace screws, rivets, welding, liquid adhesives and other permanent assembly methods. They offer greater design flexibility and are often the key to dramatic improvements in styling and performance. Moreover, they allow faster, easier assembly, eliminate cleanup & increase profits. (TECHNICAL INFO AVAILABLE)

3M[™] BRAND VHB[™] HIGH STRENGTH ACRYLIC FOAM TAPE

Clear, closed cell acrylic foam carrier - excellent for joining transparent materials.

Part #	Thickness	Width	Roll Size	Case Quantity
4905-0500		1/2"	72	18
4905-0750	.020	3/4"	Yds.	12
4905-1000		1"	ius.	9
4910-0500		1/2"	26	18
4910-0750	.040	3/4"	36 Yds	12
4910-1000		1"	ras.	9

White, closed cell acrylic foam carrier - features an all-purpose adhesive.

Part #	Thickness	Width	Roll Size	Case Quantity
4930-0500		1/2"	72	18
4930-0750	.025	3/4"		12
4930-1000		1"	Yds.	9
4950-0500		1/2"	26	18
4950-0750	.045	3/4"	36	12
4950-1000		1"	Yds.	9

Very conformable black closed cell acrylic foam tape 45 mill thick, PE liner.

Part #	Roll Size	Case
Part #	Roll Size	Quantity
5952-0500	36 Yds.	18
5952-0750	15 Yds.	12
5952-1000	36 Yds.	9

3M[™] RUBBER-BASED POLYETHYLENE FOAM TAPE

*Available in Black or White

			Roll	Case
Part #	Thickness	Width	Size	Quantity
4462-0500*		1/2"	70	18
4462-0750*	.030	3/4"	/ 2 Vala	12
4462-1000*		1"	Yds.	9

PLEASE NOTE: ABOVE TAPES ARE STOCK ITEMS. OTHER SCOTCH[™] BRAND ADHESIVE TAPES ARE AVAILABLE

Rubber-Based Double Coated Adhesive Tapes

POLYETHYLENE FOAM TAPE

ROLLS

Available 1/32" or 1/16" thick - 1/2", 3/4" or 1" Wide - White or Black - 216 Ft. Rolls



1/32" THICK

Part #	Width
RFT1-0500-	1/2″
RFT1-0750-	3/4″
RFT1-1000-	1″

1/16" THICK						
Part # Width						
RFT2-0500-WH	1/2″					
RFT2-0750-WH	3/4″					
RFT2-1000-WH	1″					

DOTS Available 1/32" or 1/16" thick

- 1/2", 3/4" or 1" Wide - White Only



1/32" THICK Part # Dia. RFT1-120 1/2" RFT1-340 3/4" RFT1-100 1"

1/16" THICK

 Part #
 Dia.

 RFT2-120
 1/2"

 RFT2-340
 3/4"

 RFT2-100
 1"

CLEAR FILM TAPE

- .5mil polyester film with 2mil adhesive
- Rubber based adhesive not recommended for direct UV exposure applications.
- Application temperature: 65°F-100°F
- Service temperature: -20°F-150°F
- Roll core: 3" Diameter -180 Ft.



Part # DK-0500 DK-0750 DK-1000

Adhesive Blocks

PERMANENT ADHESIVE BOTH SIDES

- Rubber based adhesive
- Works on a variety of surfaces
- Helps signage stand out with 3D effects
- For light-weight applications or filling gaps

Part #	Size	Color	Pad Qty.	Box Qty.
RFTB-501010	1/2" x 1" x 1"	White	12	2400
RFTB-757510	3/4" x 3/4" x 1"	White	24	2400
RFTB-101010	1" x 1" x 1"	White	36	2520

REMOVABLE ADHESIVE ONE SIDE, PERMANENT ADHESIVE ONE SIDE

Part #	Size	Color	Pad Qty.	Box Qty.
NPAB-1-501010	1/2" x 1" x 1"	White	12	2400
NPAB-1-101010	1" x 1" x 1"	White	36	6012

REMOVABLE ADHESIVE BOTH SIDES

- Helps create 3D effects for your graphics
- Works with graphics in traveling exhibit booths
- · Easily removable from most hard surfaces with no residue
- · Good for temporary signage and displays
- Can be used as protective packaging

			Pad	Box
Part #	Size	Color	Qty.	Qty.
NPAB-2-101010	1" x 1" x 1"	White	N/A	6012

Removable Tapes

REMOVABLE ONE SIDE, PERMANENT ONE SIDE

- Removable side leaves no residue on most hard surfaces
- Good for single use graphics

Part #	Size	Color	Coil Size
NPA1-1-0500	1/2" W x 1/32" T	White	216 ft.
NPA2-1-0500-BK	1/2" W x 1/16" T	Black	216 ft.

REMOVABLE TWO SIDES

- Removable side leaves no residue on most hard surfaces
- Allows graphics to be used multiple times with no damage

Part #	Size	Color	Coil Size
NPA-1-2-0500	1/2" W x 1/32" T	White	216 ft.
NPA-1-2-0500-BK	1/2" W x 1/32" T	Black	216 ft.



CLEAR REMOVABLE TAPE

- For use with glass, acrylic, polycarbonate, and more
- Removable side leaves no residue on most hard surfaces
- Allows graphics to be used multiple times with no damage

Part #	Size	Color	Coil Size
NPA1-2-0500-CL	1/2" W x 1/32" T	Clear	216 ft.

REMOVABLE TAPE FOR METAL SHELVING

- Adhesive comes off metal shelves with no residue
- Change campaigns, change the shelf edge

			Coil
Part #	Size	Color	Size
MST1-1-0500	1/2" W x 1/32" T	White	216 ft.